UNIVERSITY OF ILLINOIS AT URBANA-CHAMPAIGN

FALL 2018

INTERNATIONAL STATISTICS

I ILLINOIS

International Student & Scholar Services

STAFF LISTING

STUDENT BRANCH

Martin McFarlane Director

Stephanie Dvorachek Associate Director

Afroza Faruque Senior Assistant Director

Amira Al-Mutairi Assistant Director

Jennifer Avery Assistant Director

Courtney Boyd Office Support Assistant

Rhonda Henderson Clerical Assistant

Shayonna Reid Office Support Assistant Holly Bullamore International Advising Specialist

Maria Chandler McCollum International Advising Specialist

Kirby Cook International Advising Specialist

Laura Reiter International Advising Specialist

Elizabeth Sheppard International Advising Specialist

Kimberly Yau International Advising Specialist

Murilo Duarte Advising Assistant

Dianna Renner Advising Assistant

SCHOLAR BRANCH

Cheryl Hinkel Associate Director

Kara Porter Assistant Director

Chyvonne Gibson International Advising Specialist IT IT

Michelle Gray International Advising Specialist

Denise Benton Office Support Associate

TRAINING, OPERATIONS, and PROGRAMS BRANCH

Erin Schiller Associate Director

Nick Dunn Assistant Director

Leonardo Covis International Data Management Specialist

Luanne Schroeder Office Support Associate

TABLE OF CONTENTS

3

	Letter from the Director
4	
6	International Students by Region Map
8	Total International Student Enrollment
10	New International Student Enrollment
12	International Student Historical Enrollment Trends
14	Enrollment by Region
行	14 Africa
	17 Asia
	20 Europe
	24 Latin America
A TON	27 Middle East
	30 Canada & Oceania
32	International Student Enrollment by College & Department
35	International Student Enrollment by College & Degree
37	International Scholars – Historical & by Department
38	International Scholars by Visa & Region
39	International Scholars by Position
40	International Scholars by Region
47	International Scholars by College & Region
1.8	International Scholars by Region Map

LETTER FROM THE DIRECTOR

International Student & Scholar Services (ISSS) has been committed to providing culturally sensitive services of the highest quality to international students and scholars since the University of Illinois at Urbana–Champaign became the first university in the nation to create an International Student Advisor position in 1907. We are therefore proud that our campus population reflects this history of service to international students by ranking 2nd amongst US public institutions hosting international students (6th overall) and 12th for scholars. We happily share the statistics contained in this report for informational purposes, but we want to emphasize that the international education efforts on campus go far beyond impressive attendance numbers. The University of Illinois has spent over a century at the forefront of this field, and ISSS continues that work by not only being the primary point of contact for all matters related to immigration status at the university, but also by being advocates for our international population and providing social and educational programming throughout the year.

Our campus welcomed 3,243 new international students this fall. The top three countries represented were consistent with last year, as China (1,649), India (427) and South Korea (282) accounted for 73% of our new student population. This year, new graduate students outnumbered new undergraduate students for the first time since 2007, with 1,648 (51%) and 1,595 (49%), respectively. The number of enrolled international students is the second highest the campus has ever seen, with fall 2018's number of 10,577 topped only by last year's 10,834. Graduate students account for approximately 51.1% (5,405) of this international enrollment, the first time they have outnumbered undergraduate students since 2012. Undergraduate students make up 48.9% (5,172) of the international student enrollment, which means both populations are over 5,000 for the third consecutive year.

Our students represent 116 countries, and increase of 3 from last year, with 87% of students coming from Asia which is consistent with 2017. The top five countries of origin are: China (5,725), India (1,458), South Korea (1,002), Taiwan (347), and Indonesia (139). From July 2017 through June 2018, the UIUC welcomed 2,012 international faculty and staff to its campus, the fourth consecutive year this number has exceeded 2,000. 26% were working and researching in Liberal Arts and Sciences, followed by 22% in Engineering, and another 8% in Agricultural, Consumer, and Environmental Sciences. The most represented country was China, with 961 faculty and staff, followed by India (177), South Korea (147), and Brazil (86).

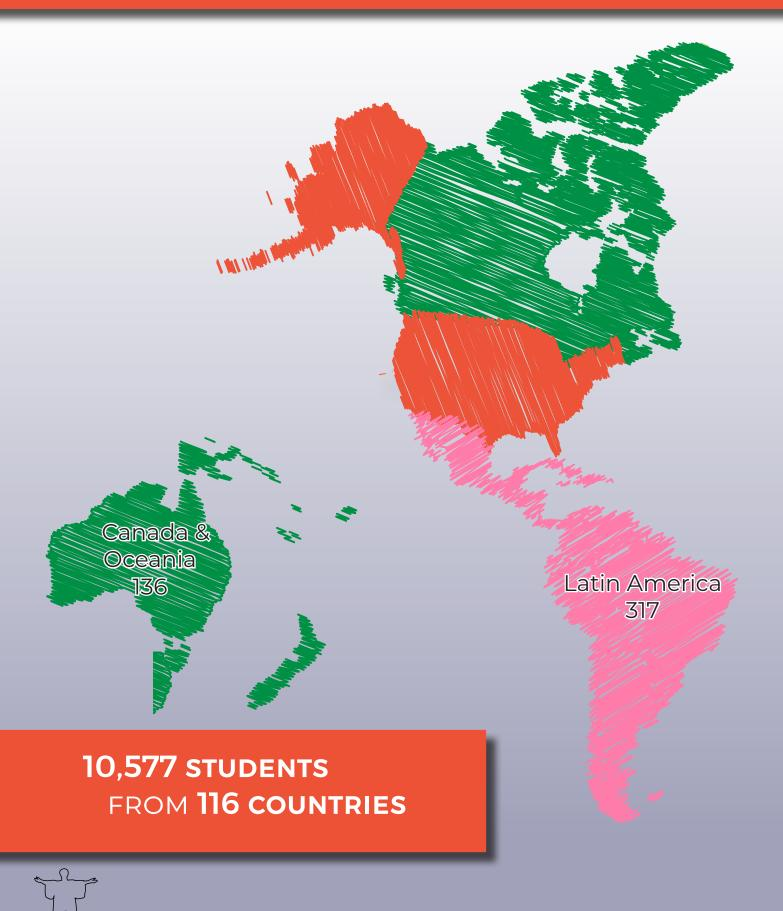
ISSS remains honored to serve so many talented international students, faculty and staff at the University of Illinois at Urbana–Champaign and we look forward to continue to work with a population that is integral to the success of our campus.

Martin Mc Farlane

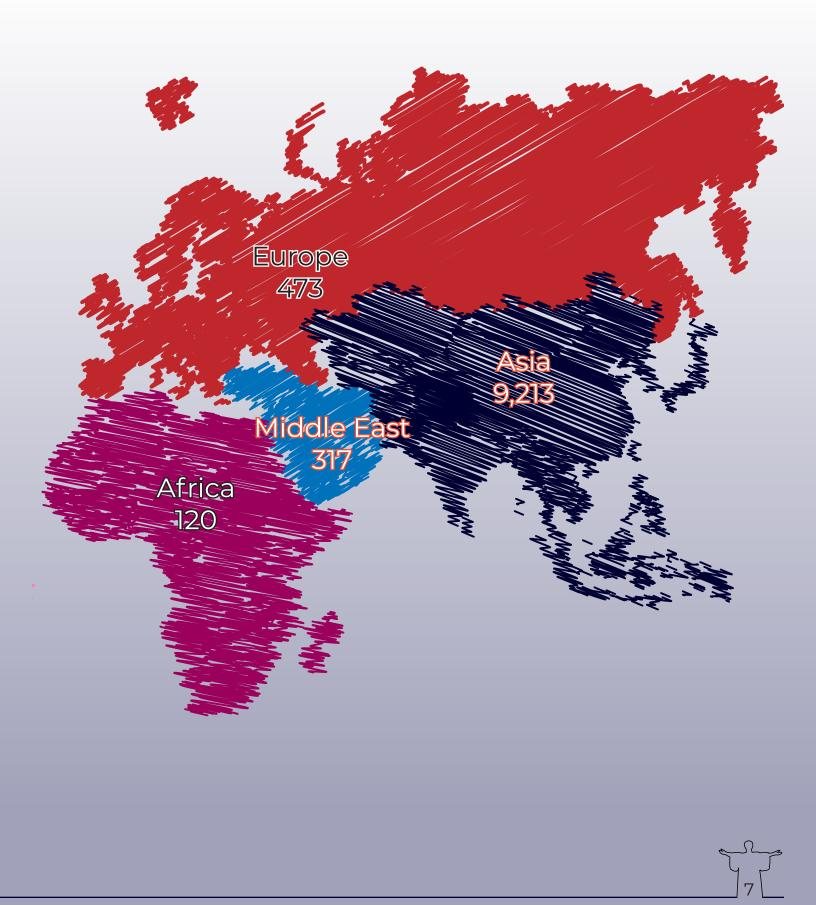
Martin McFarlane Director, International Student and Scholar Services

INTERNATIONAL STUDENT HIGHLIGHTS

INTERNATIONAL STUDENTS BY REGION



6

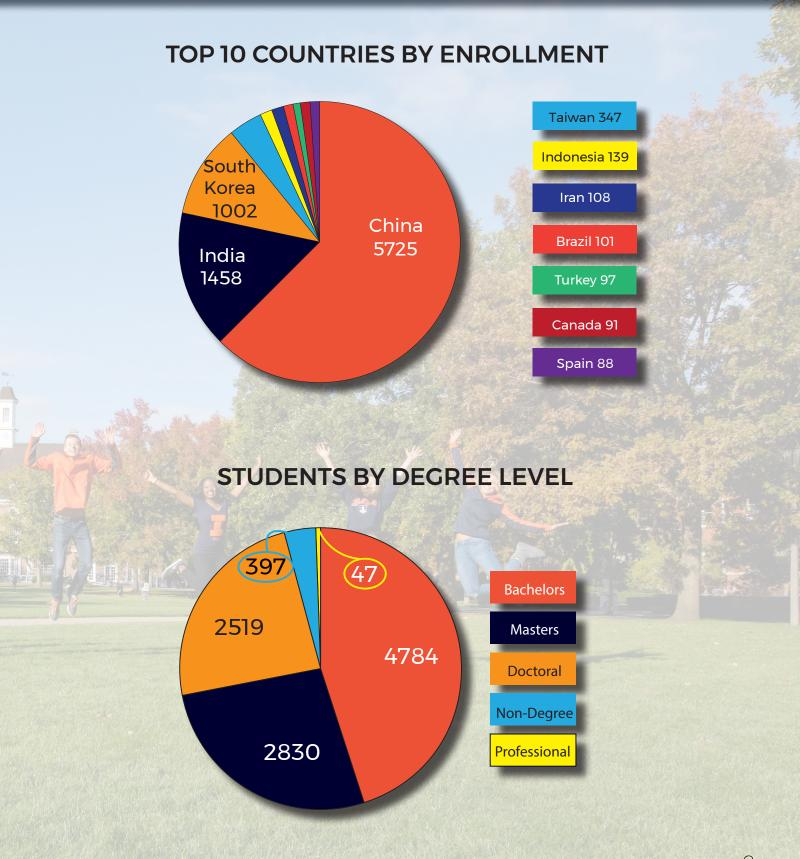


TOTAL INTERNATIONAL STUDENT ENROLLMENT

TOTAL ENROLLMENT BY COLLEGE AND GENDER

Engineering	381 <mark>0</mark>	F 821 M 2989			
Liberal Arts and Sciences	3061	F 1401 M 1659	1 Unkr	nown	
Business	11 <mark>40</mark>	F 696 M 442	2 Unki	nown	
General Studies	856	F 327 M 529			
Fine and Applied Arts	502	F 294 M 208		-	
ACES	414	F 220 M 194	10		
Information Sciences	301	F 163 M 138			
Law	101	F 60 M 41	Female	Mala	
Applied Health Sciences	94	F 44 M 50		Male	
Education	92	F 66 M 26	4234	6340	X
Media	89	F 58 M 31			
Labor and Employment Relations	74	F 56 M 18			
Veterinary Medicine	29	F 18 M 11	and the second		
Social Work	14	F 10 M 4	1 1		

TOTAL INTERNATIONAL STUDENT ENROLLMENT



J J

NEW INTERNATIONAL STUDENT ENROLLMENT

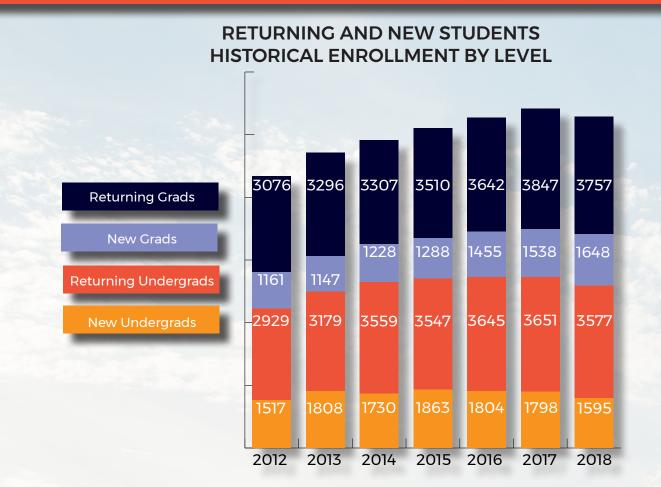
NEW STUDENTS BY COLLEGE AND GENDER

Engineering	90 <mark>2</mark>	F 211 M 691		
Liberal Arts & Sciences	783	F 358 M 425		
General Studies	603	F 254 M 349		
Business	420	F 229 M 189		
Fine & Applied Arts	144	F 87 M 57		
Information Sciences	134	F 73 M 61		
ACES	96	F 45 M 51		
Law	69	F 44 M 25		
Labor & Employment Relations	28	F 26 M 2	Famala	N 4 - 1 -
Applied Health Sciences	22	F 9 M 13	Female 1365	Male 1876
Media	18	F 13 M 5	1505	10/0
Education	10	F6M4		
Veterinary Medicine	10	F7M3		
Social Work	4	F3M1	2	

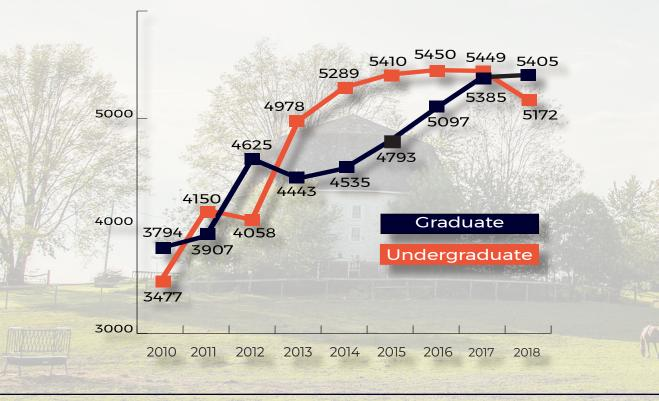
NEW STUDENTS BY COLLEGE AND DEGREE LEVEL

902	U 300 G 602		
783	U 478 G 305		1 10
603	U 601 G 2		
420	U 96 G 324		
144	U 42 G 102		
134	U 0 G 134		
96	U 52 G 44		
69	U 0 G 69		
28	U 0 G 28		
22	U 9 G 13		Graduate
18	U 1 <mark>2 G 6</mark>	1595	1648
10	U 2 <mark>G 8</mark>		
10	U 0 <mark>G</mark> 10		
4	U 3 <mark>G</mark> 1		
	783 603 420 144 134 96 69 28 22 18 22 18 10 10	783 U 478 G 305 603 U 601 G 2 420 U 96 G 324 144 U 42 G 102 134 U 0 G 134 96 U 52 G 44 69 U 0 G 28 28 U 0 G 28 22 U 9 G 13 18 U 12 G 6 10 U 0 G 10	783 $U 478 - G 305$ 603 $U 601 - G 2$ 420 $U 96 - G 324$ 144 $U 42 - G 102$ 134 $U 0 - G 134$ 96 $U 52 - G 44$ 69 $U 0 - G 69$ 28 $U 0 - G 28$ 22 $U 9 - G 13$ 18 $U 12 - G 6$ 10 $U 2 - G 8$ 10 $U 0 - G 10$

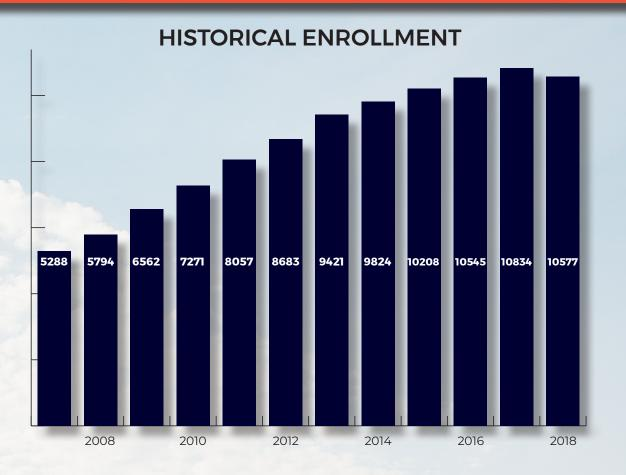
INTERNATIONAL STUDENT HISTORICAL ENROLLMENT



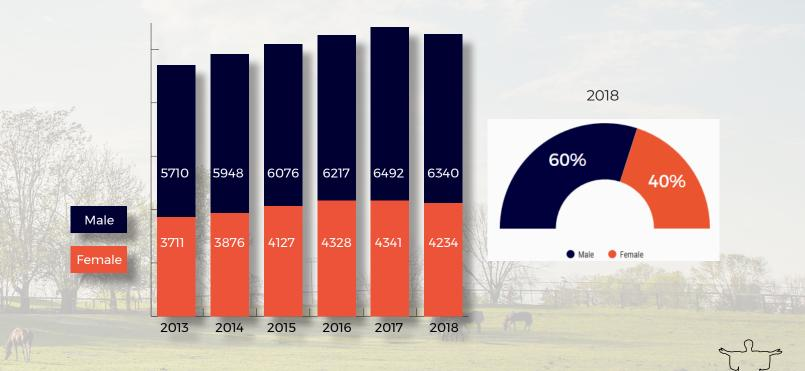
HISTORICAL ENROLLMENT BY LEVEL



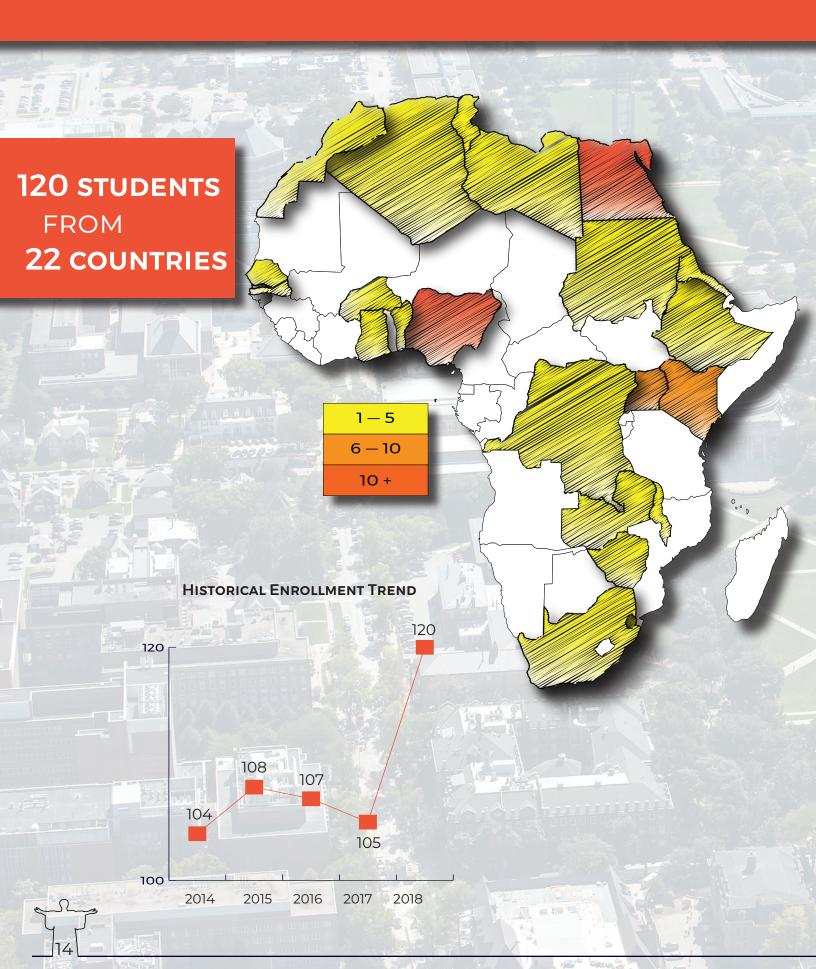
INTERNATIONAL STUDENT HISTORICAL ENROLLMENT



HISTORICAL ENROLLMENT BY GENDER



ENROLLMENT BY REGION - AFRICA



ENROLLMENT BY REGION - AFRICA

	Bachelor's D	octorate	Master's	Non-Degree	Professional	Total
AII	13	61	41	5	0	120
Female	5	15	13	1	0	34
Male	8	46	28	4	0	86
						24
Country	Bachelor's	Doctorat	e Master	's Non-degree	Professional	Total
Igeria	0	1	0	0	0	1
Female	-	-	-	-	-	0
Male	N. T. I.	R Ver A	学物一	Regularian -		1
enin	0	5	0	0	0	5
Female	-	-	-	-	-	0
Male		5	1995 - N		-	5
urkina Faso	0	1	0	0	0	1
Female	-	-	-	-	-	0
Male	-	7			- All Providence -	- 1-
ongo (Kinshasa		0	2	0	0	4
Female	1	-	-	-	-	1
Male	1	-	2			3
gypt	3	24	6	2	0	35
Female	1	3	3	1	-	8
Male	2	21	3			27
ritrea	1	0	0	0	0	1
Female Male	-	-		-	-	0
thiopia	0	1	0	0	0	1
Female	0	1	U	U	U	1
Male			-		-	0
ihana	0	3	4	0	0	7
Female		1		_	-	1
Male		2	4		14	6
ienya	0	5	2	0	0	7
Female	-	3	1	-	-	4
Male		2	· 1	Att .		3
ibya	1	1	0	0	0	2
Female	-	1	-	-	-	1
Male			- 1	H 1489-91-8		1
1alawi	0	0	1	0	0	1
Female	-	-	-	-	-	0
Male		18 2	1			1
lauritius	0	1	0	0	0	1
Female	-	-	-	-	-	0
Male	222	< <u>n</u> ∈ 1	- 7			", 1
lorocco	0	1	0	1	0	2
Female	-	-	-	-	-	0
Male		1	5.8 1 1 1	1		2

15

ENROLLMENT BY REGION - AFRICA

Country	Bachelor's	Doctorate	Master's	Non-degree	Professional	Total
Nigeria	5	10	18	0	0	33
Female	3	2	6	-	-	11
Male	2	8	12	-	JET 1	22
Senegal	1	1	0	0	0	2
Female	-	-	-	-	-	0
Male	1	1	-	11-1-1		2
South Africa	0	3	0	0	0	3
Female	-	1	-	-	-	1
Male	-	2	100	-	-	2
Sudan	0	0	2	0	0	2
Female	-	-	1	-	-	1
Male	Section 2	-	1	-	-	1
Swaziland	0	0	1	0	0	1
Female	-	-	1	-	-	1
Male		-	-	-	-	0
Tunisia	0	1	0	2	0	3
Female	-	1	-	-	-	1
Male	Letter and	-	-	2		2
Uganda	0	2	4	0	0	6
Female	-	1	1	-	-	2
Male		1	3	-	-	4
Zambia	0	0	1	0	0	1
Female	-	-	-	-	-	0
Male		-	1		-	1
Zimbabwe	0	1	0	0	0	1
Female	-	1	-	-	-	1
Male	-	-	-	-	- 6	0
Grand Total	13	61	41	5	0	120

2018 ENROLLMENT BY VISA TYPE

101

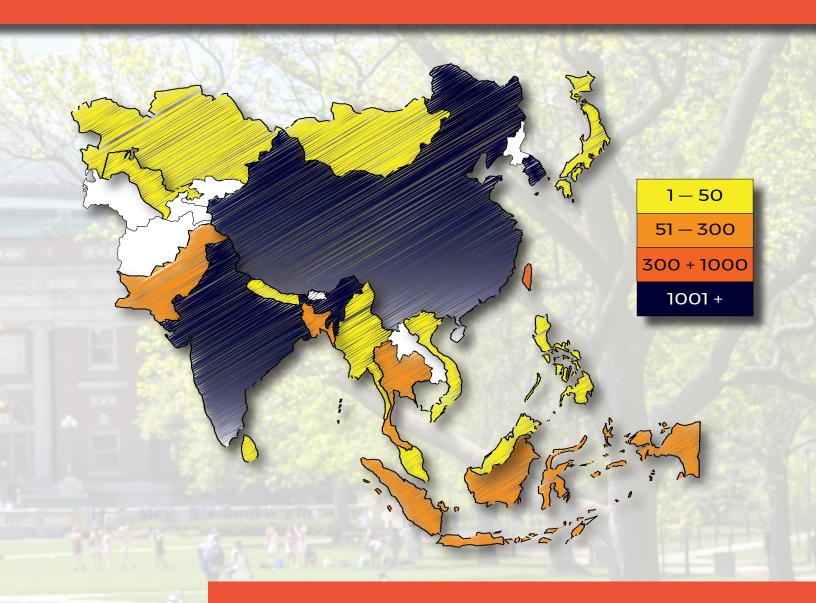
F-1

J-1

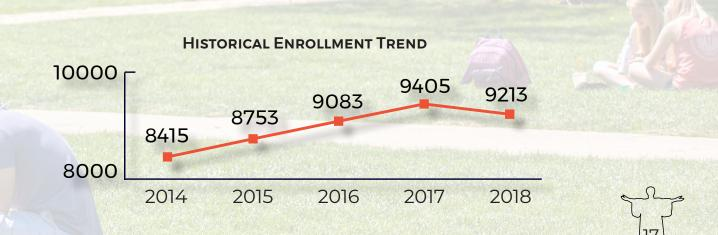
Other



ENROLLMENT BY REGION - ASIA



9,213 STUDENTS FROM 21 COUNTRIES



ENROLLMENT BY REGION - ASIA

			Master's	Non-Degree	Professional	Total
All	4584	1904	2577	114	34	9213
Female	1748	722	1194	57	19	3740
Male	2835	1182	1381	57	15	5470
Unknown	1	0	2	0	0	3

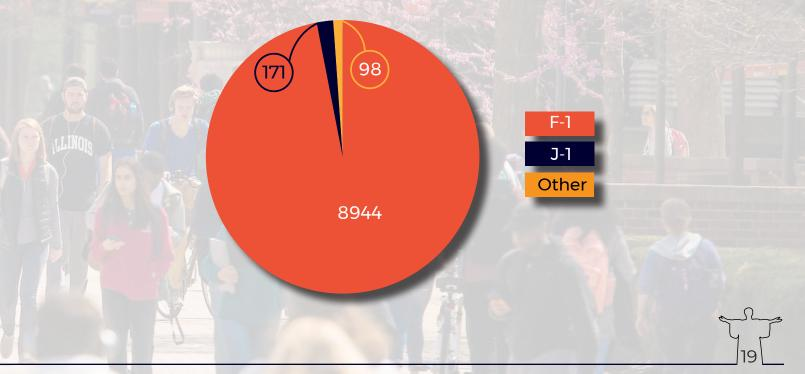
Country	Bachelor's	Doctorate	Master's	Non-degree	Professional	Total
Bangladesh	5	43	8	ο	0	56
Female	1	15	4	-	-	20
Male	4	28	4	24. a.e.	X1012 - 15-	36
Burma	1	0	0	1	0	2
Female	1	-	-	-	-	1
Male		1 - S - S - S - S - S - S - S - S - S -		1.1.1.1		1
:hina	3070	904	1690	45	16	5725
Female	1293	359	862	27	9	2550
Male	1777	545	826	18	7	3173
Unknown	-	-	2	-	-	2
long Kong	25	6	9	5	0	45
Female	12	-	3	1	-	16
Male	13	6	6	4	Second Second	29
ndia	561	381	504	7	5	1458
Female	122	122	184	3	3	434
Male	439	259	320	4	2	1024
ndonesia	88	15	34	2	0	139
Female	31	6	10	-	-	47
Male	57	9	24	2	State North	92
apan	16	13	10	10	1	50
Female	5	5	3	4	1	18
Male	11	8	7	6		32
azakhstan	1	4	14	0	0	19
Female	1	2	5	-	-	8
Male	Sector Sector	2	9		-	11
lacau	4	0	2	0	0	6
Female	2	-	1	-	-	3
Male	2		1	100	-	3
lalaysia	57	9	5	0	0	71
Female	30	4	1	-	-	35
Male	27	5	4		1	36
longolia	3	0	0	0	0	3
Female	1	-	-	-	-	1
Male	2	-		Vint- C		2
lepal	0	21	4	0	0	25
Female	-	10	1	-	-	11
Male	- 1 -	11	3			14
akistan	15	28	22	0	0	65
Female	2	7	5	-	-	14
Male	13	21	17	-	-7 -7	51
hilippines	3	4	0	0	0	7
Female	-	1	-	-	-	1
Male	3	3	-	-		6

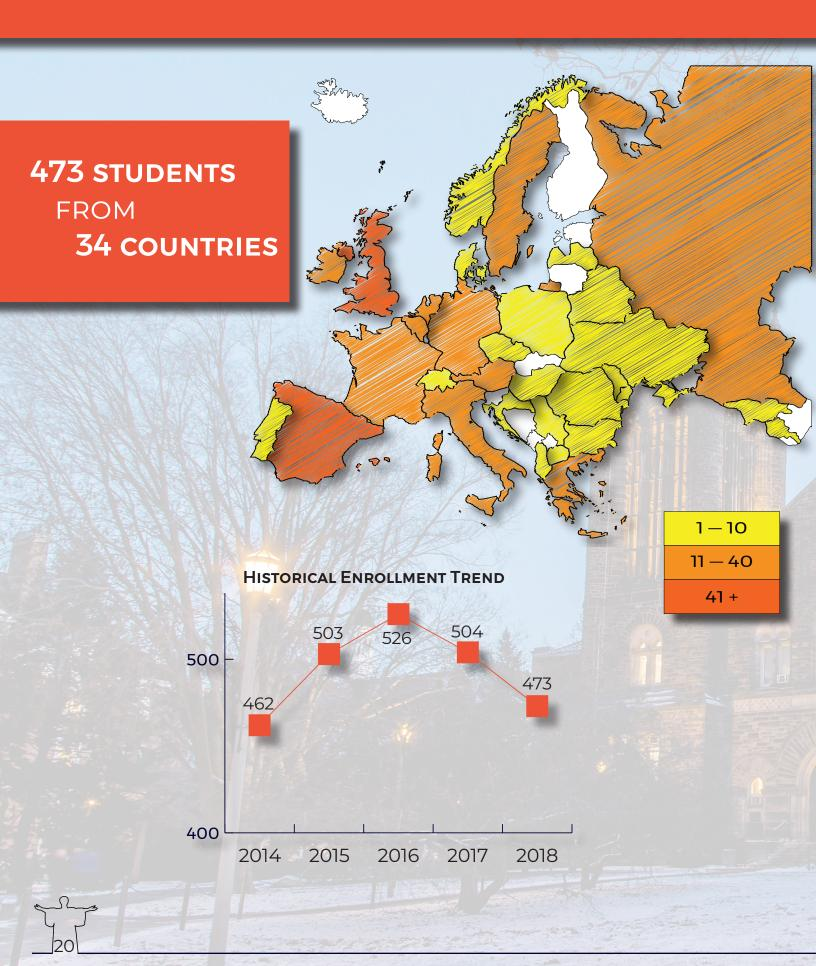
8

ENROLLMENT BY REGION - ASIA

Country	Bachelor's	Doctorate	Master's	Non-degree	Professional	Total
Singapore	30	12	11	15	1	69
Female	12	2	3	8	1	26
Male	18	10	8	7	No Mersina	43
South Korea	570	302	110	10	10	1002
Female	183	123	34	6	4	350
Male	386	179	76	4	6	651
Unknown	1	-	-	-	-	1
Sri Lanka	0	11	6	0	0	17
Female	-	2	2	-	-	4
Male	Sup- 18	9	4	A STATISTICS	Constant Maria	13
Taiwan	96	114	118	18	1	347
Female	39	51	60	7	1	158
Male	57	63	58	11		189
Thailand	26	11	21	0	0	58
Female	9	4	11	-	-	24
Male	17	7	10			34
Uzbekistan	0	1	0	0	0	1
Female	-	-	-	-	-	-
Male	*A.P 1. (2.8)	1	WARE THE	CARD TO CAR	A Sherry and	
Vietnam	13	25	9	1	0	48
Female	4	9	5	1	-	19
Male	9	16	4			29
Grand Total	4584	1904	2577	114	34	9213

2018 ENROLLMENT BY VISA TYPE





	Bachelor's I	Doctorate	Master's	Non-Degree	Professional	Grand Tota
AII	38	147	39	238	11	473
emale	10	64	21	104	9	208
/ale	28	83	18	134	2	265
	ALX/	A ALT			- ANN 1120 12	18: 11. cm
Country	Bachelor's	Doctorate	Master's	Non-Degree	Professional	Total
Ibania	Ο	2	0	0	ο	2
Female	-	2	-	-	-	2
Male	1 10	202-50				0
ndorra	0	0	0	1 1	0	1
Female	-	-	-	-	-	0
Male	NAST X-LAN		the Star		0	2. 1.3
rmenia	2	2	0	0	0	4
Female	1	1	-	-	-	2
Male	× 1		110-2			2
ustria	1	3	1	25	0	30
Female	-	3	1	9	-	13
Male	1	- /	-/	16		17
elarus	0	2	1	0	0	3
Female	-	2	1	-	-	3
Male Belgium		0 0		5		0
Female	3	U	0	10 6	0	13 6
Male	3			4		0
Bulgaria	0	4	0	0	0	<u> </u>
Female	-	2		-	-	2
Male		2				2
roatia	2	1	0	0	0	3
Female	1	1	-	-	-	2
Male	1	- A				N. 1
yprus	0	2	0	0	0	2
Female	-	-	-	-	-	0
Male	Weiter -	2				2
zech Republic	1	0	0	1	0	2
Female	1	-	-	-	-	1
Male			- 10	1		1.
enmark	0	1	0	8	0	9
Female	-	-	-	2	-	2
Male	-	1		6		7
rance	2	11	6	19	1	39
Female Male	- 2	5	3	12 7	1	21 18
	0	0	3	0	0	18
Female	U	0	1	U	U	1

Country	Bachelor's	Doctorate	Master's	Non-Degree		Total
Germany	4	10	2	17	4	37
Female	1	2	-	4	3	10
Male	3	8	2	13	1	27
Greece	1	20	5	0	0	26
Female	1	5	3	-	-	9
Male	-	15	2	-	-	17
lungary	0	2	0	1	0	3
Female	-	-	-	-	-	0
Male	-	2	-	1	-	3
reland	2	1	0	13	0	16
Female	-	-	-	6	-	6
Male	2	1	-	7	-	1 her
taly	1	14	5	17	0	37
Female	-	3	4	9	-	16
Male		11	1	8		21
atvia	0	1	0	0	0	1
Female	-	1	-	-	-	1
Male	1999					0
Macedonia	0	1	0	0	0	1
Female	-	1	-	-	-	1
Male		Charles -				0
Aoldova	0	1	0	0	0	1
Female	-	1	-	-	-	1
Male		-				
Netherlands	1	3	0	14	0	18
Female	-	1	-	8	-	9
Male	1	2	and the second second	and a state of the		9
lorway	1	0	0	1	0	2
Female	-	-	-	1	-	1
Male		Section - March	S. Start &	- 5tH	The set of	
Poland	1	1	0	1	0	3
Female	1	1	-	-	-	2
Male	a starting the		199- 20	1		1
Portugal	2	1	0	0	0	3
Female	-	-	-	-	-	0
Male	-2		19 - 17 - 19 - 19 - 19 - 19 - 19 - 19 -	Constantia da		
Romania	0	7	0	0	0	7
Female	-	2	-	-	-	2
Male	a start	5				5
Russia	5	12	5	0	0	22
Female	-	7	3	-	-	10
Male	5	5	2			12

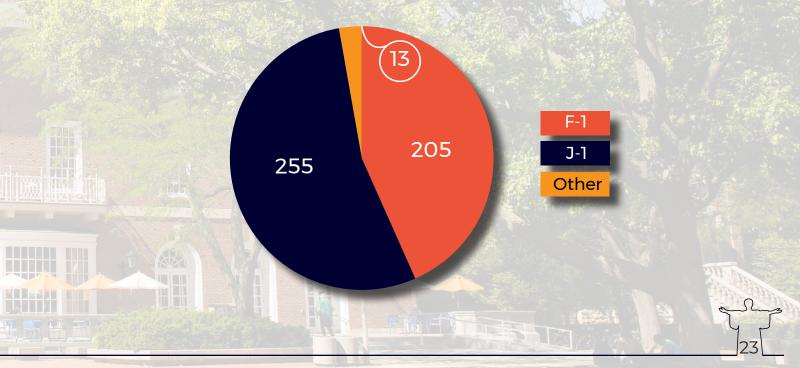
Ω

22

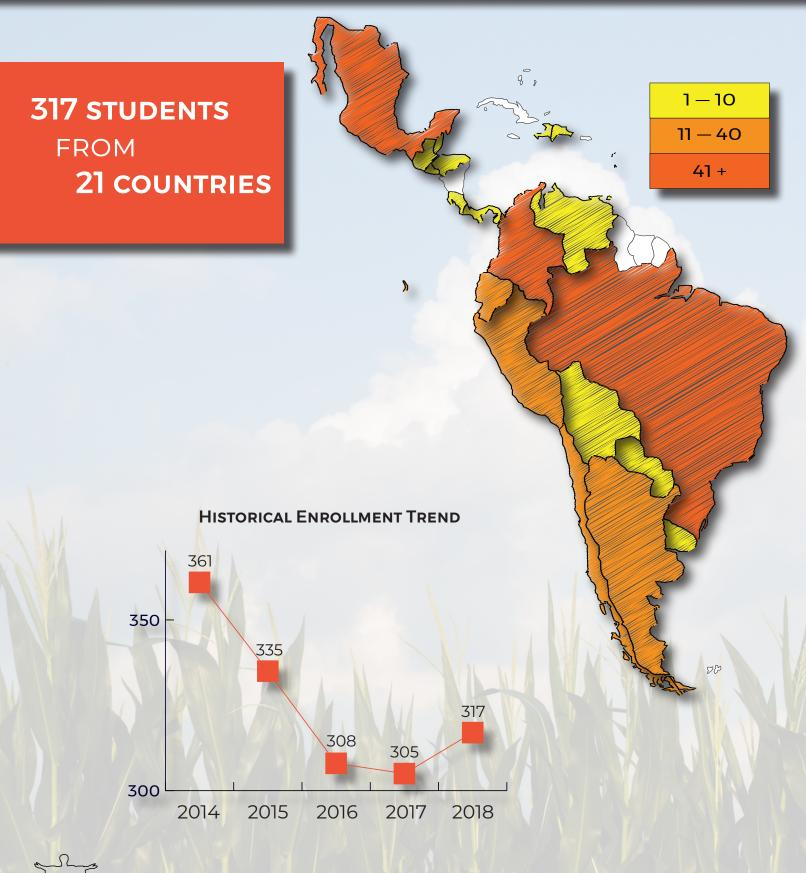
3

Country	Bachelor's	Doctorate	Master's	Non-Degree	Professional	Total
Serbia	ο	5	0	0	0	5
Female	-	3	-	-	-	3
Male	- 4	2 0.0	- <u>-</u>	1. 1. C. S.		2
Slovakia	0	0	0	1	0	1
Female	-	-	-	-	-	0
Male	_					2 1
Spain	1	24	7	54	2	88
Female	1	14	4	23	2	44
Male	12	10	3	31		44
Sweden	0	1	1	29	4	35
Female	-	1	-	12	3	16
Male	- united		1		1	19
Switzerland	1	0	0	0	0	1
Female	1	-	-	-	-	1
Male			t and the second		1. 1. 1. 1. 1. 1. 1. 1. 1. 1. 1. 1. 1. 1	0
Ukraine	2	2	0	0	0	4
Female	-	1	-	-	-	1
Male	2	1 1 1			1	3
United Kingdom	5	13	5	26	0	49
Female	2	5	1	12	-	20
Male	3	8	4	14		29
Grand Total	38	147	39	238	11	473

2018 ENROLLMENT BY VISA TYPE



ENROLLMENT BY REGION - LATIN AMERICA



1 may

ENROLLMENT BY REGION - LATIN AMERICA

	Bachelor's	Doctorate	Master's	Non-Degree	Professional	Grand Total
All	46	166	88	17	0	317
Female	15	63	30	10	0	118
Male	31	103	58	7	0	199

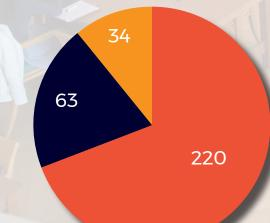
Country	Bachelor's	Doctorate	Master's	Non-Degree	Professional	Total
Antigua	_	-	•	-	-	_
and Barbuda	1	0	0	Ο	0	1
Female	-	-	-	-	-	0
Male	1	-	-	-	-	1
Argentina	1	10	9	0	0	20
Female	-	6	3	-	-	9
Male	1	4	6	-	-	11
Belize	1	0	0	0	0	1
Female	-	-	-	-	-	0
Male	1	-	-	-	-	1
Bolivia	3	1	0	0	0	4
Female	3	1	-	-	-	4
Male	-	-	-	-	-	0
Brazil	15	55	25	6	0	101
Female	5	10	12	6	-	33
Male	10	45	13	-	-	68
Chile	1	8	4	1	0	14
Female	-	4	2	-	-	6
Male	1	4	2	1	-	8
Colombia	3	40	9	0	0	52
Female	1	20	2	-	-	23
Male	2	20	7	-	-	29
Costa Rica	2	4	3	0	0	9
Female	1	1	1	-	-	3
Male	1	3	2	- /	-	6
Dominican Republic	1	3	3	0	0	7
Female	-	1	2	-	-	3
Male		2	1			4
Ecuador	1	9	7	5	0	22
Female	-	5	2	2	-	9
Male	1	4	5	3		13
El Salvador	0	2	1	1	0	4
Female	-	2	-	1	-	3
Male	W AVV Ø		1	A AND A		1

125

ENROLLMENT BY REGION - LATIN AMERICA

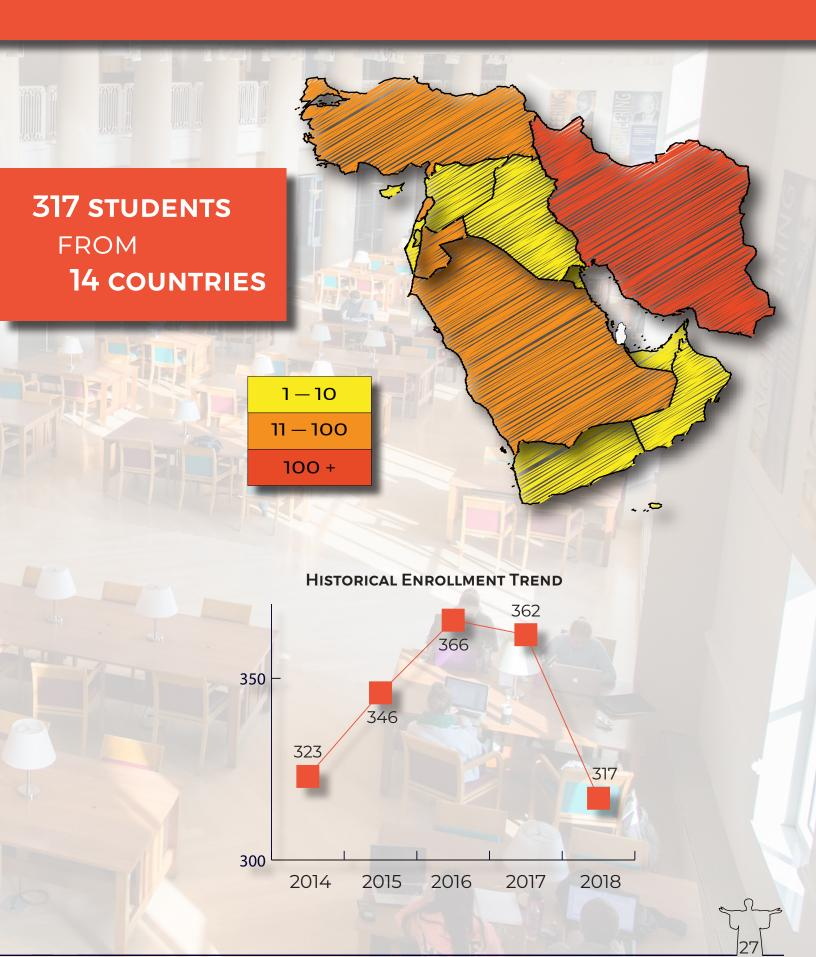
		the second	-	1		
Country	Bachelor's	Doctorate	Master's	Non-Degree	Professional	Tota
Guatemala	0	2	3	0	Ο	5
Female	-	-	1	-	-	1
Male	- 1	2	2	-	-	4
Haiti	0	0	2	0	0	2
Female	-	-	-	-	-	0
Male	-		2	-	-	2
Honduras	1	1	5	1	0	8
Female	-	1	-	-	-	1
Male	1	-	5	1	-	7
Mexico	8	16	6	2	0	32
Female	3	3	1	-	-	7
Male	5	13	5	2	-	25
Panama	2	1	1	0	0	4
Female	-	-	1	-	-	1
Male	2	1		-	-	3
Paraguay	0	1	2	0	0	3
Female	-	1	-	-	-	1
Male	-	-	2	-	-	2
Peru	4	10	4	0	0	18
Female	1	6	1	-	-	8
Male	3	4	3	-	-	10
Trinidad	_	•	_	•		-
and Tobago	1	0	1	0	0	2
Female	-	-	1	-	-	1
Male	1	-	-			1
Uruguay	1	1	0	0	0	2
Female	1	-	-	-	-	1
Male	-	1	-	-	-	1
Venezuela	0	2	3	1	0	6
Female	-	2	1	1	-	4
Male	-	900	2			2
Grand Total	46	166	88	17	0	31

2018 ENROLLMENT BY VISA TYPE





ENROLLMENT BY REGION - MIDDLE EAST



ENROLLMENT BY REGION - MIDDLE EAST

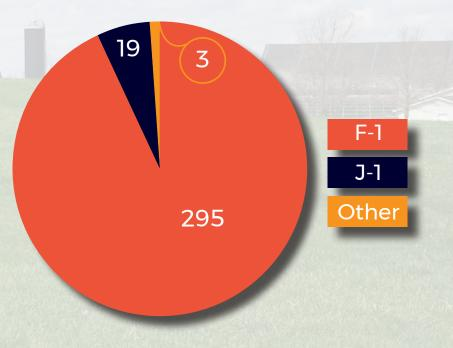
	Bachelor's	Doctorate	Master's	Non-Degree	Professional	Grand Total
All	51	198	68	0	0	317
Female	12	59	17	0	0	88
Male	39	139	51	0	0	229
			C			

			The second			
Country	Bachelor's	Doctorate	Master's	Non-Degree	Professional	Grand Tota
Bahrain	0	0	1	0	0	1
Female	-	-	1	-	-	1
Male	- ///		-	111-214	1077-22 N	0
ran	0	92	16	0	0	108
Female	-	27	6	-	-	33
Male	And Televis	65	10			75
aq	0	0	1	0	0	1
Female	-	-	-	-	-	0
Male		-	1			1
rael	2	6	2	0	0	10
Female	-	2	1	-	-	3
Male	2	4	1	-	-	7
ordan	0	11	5	0	0	16
Female	-	3	1	-	-	4
Male		8	4	-	-	12
uwait	0	4	2	0	0	6
Female	-	1	-	-	-	1
Male		3	2		• - =	5
ebanon	3	20	9	0	0	32
Female	1	6	-	-	-	7
Male	H H 2	14	9	-1	-	25
man	0	0	1	0	0	1
Female	-	-	-	-	-	0
Male	-	-	1	-		1
audi Arabia	13	12	13	0	0	38
Female	4	-	4	-	-	8
Male	9	12	9	Section - Section	-	30
yria	0	0	1	0	0	1
Female	-	-	-	-	-	0
Male	The last - Karl		1	- Verser		1

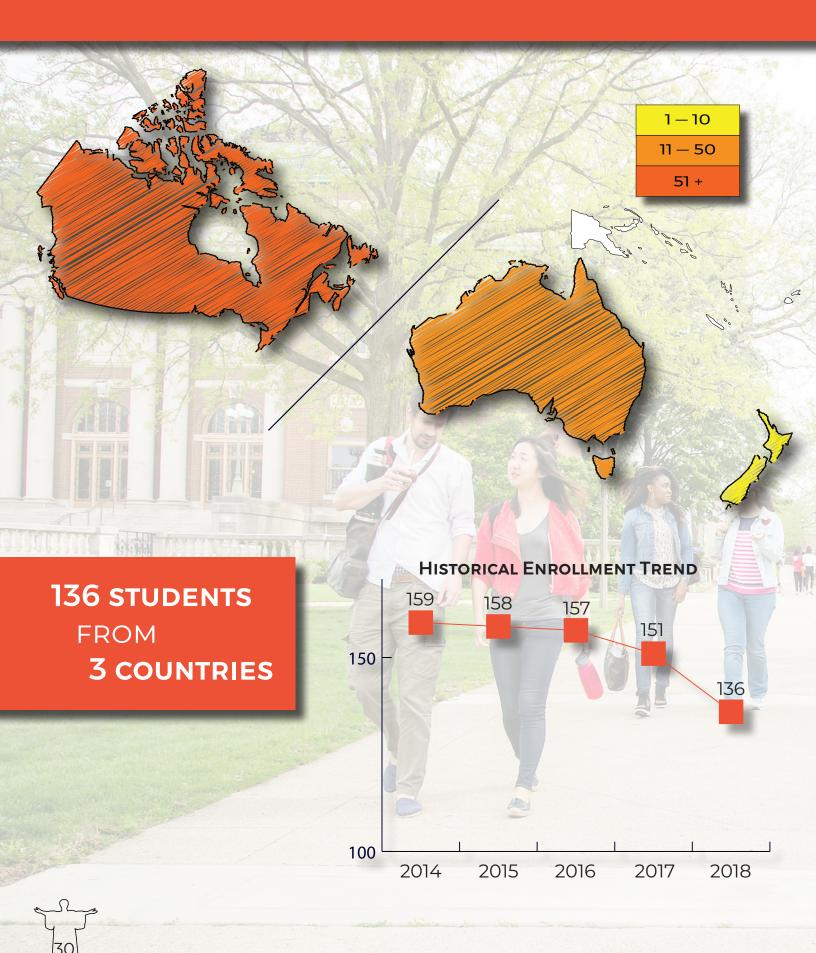
ENROLLMENT BY REGION - MIDDLE EAST

Country	Bachelor's	Doctorate	Master's	Non-Degree	Professional	Grand Total
Turkey	32	49	16	0	0	97
Female	7	19	4	-	-	30
Male	25	30	12	-	-	67
United Arab Emirates	1	0	0	0	0	1
Female	-	-	-	-	-	0
Male	1	-				1
West Bank	0	3	0	0	0	3
Female	-	1	-	-	-	1
Male	-	2	-	-	-	2
Yemen	0	1	1	0	0	2
Female	-	-	-	-	-	0
Male	-	1	1	-	-	2
Grand Total	51	198	68	0	0	317

2018 ENROLLMENT BY VISA TYPE



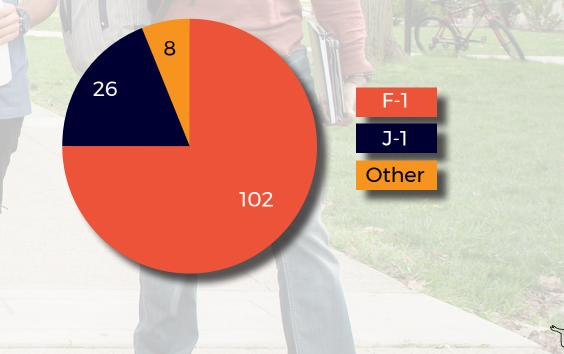
ENROLLMENT BY REGION - CANADA & OCEANIA



ENROLLMENT BY REGION - CANADA & OCEANIA

	Bachelor's	Doctorate	Master's	Non-Degree	Professional	Grand Total
All	51	43	17	23	2	136
Female	14	15	6	10	1	46
Male	37	28	Jus	13		90
EX A.Y	A	the second	- Water	12/54	N Watthe	AND Server
Country	Bachelor's	Doctorate	Master's	Non-Degree	Professional	Grand Total
Australia	11	6	2	20	1	40
Female	4	1	1	9	-	15
Male	7	5	1	11		25
Canada	39	35	14	2	1	91
Female	10	13	5	-	1	29
Male	29	22	9	2		62
New Zealand	1	2	1	1	Ο	5
Female	-	1	-	1	-	2
Male	1	1	1	- (60)	A start	3
Grand Total	51	43	17	23	2	136

2018 ENROLLMENT BY VISA TYPE



INTERNATIONAL STUDENT ENROLLMENT BY COLLEGE & DEPARTMENT

lege / Department	Bachelor's	Doctorate	Master's	Non-Degree	Professional	Grand To
ege of Agricultural Consumer & Environmental Sciences	186	156	72	0	0	414
gricultural Economics	55	52	9	-	-	116
gricultural Engineering	19	-	-	-	-	19
groecology and Sustainable Agriculture	-	-	2	-	-	2
gronomy and Crop Science	9	30	8	-	-	47
nimal Sciences	10	19	12	-	-	41
Biotechnology	-	-	8	-	-	8
Community Organization and Advocacy	-	8	-	-	-	8
Electrical and Electronics Engineering	1	-	-	-	-	1
invironmental Science	27	11	7	-	-	45
ood Science	64	30	25	-	-	119
Iorticultural Science	1	-	-	-	_	1
Natural Resources and Conservation	-	1	-	-	-	1
Nutrition Sciences	-	5	1	-		6
ege of Applied Health Sciences	35	52	7	0	0	94
udiology/Audiologist and Speech-Language Pathology/Pathologist	4	5	-	-	-	9
community Health and Preventive Medicine	3	11	- 3			17
				-	-	
lealth Services/Allied Health/Health Sciences	1	-	-	-	-	1
inesiology and Exercise Science	12	19	-	-	-	31
Parks, Recreation and Leisure Studies	15	17	3	-	-	35
ublic Health	-	-	1	-	-	1
ege of Business	452	60	628	0	0	1140
ccounting	253	-	57	-	-	310
usiness Administration and Management	-	34	91	-	-	125
usiness Administration, Management and Operations	3	-	-	-	-	3
usiness, Management, Marketing, and Related Support Services	99	-	-	-	-	99
ngineering/Industrial Management	-	-	60	-	-	60
inance	58	-	-	-	-	58
inancial Mathematics	-	17	229	-	-	246
ogistics, Materials, and Supply Chain Management	4	-	-	-	-	4
lanagement Information Systems	15	-	-	-	-	15
Ianagement Sciences and Quantitative Methods		9	191	-	-	200
farketing/Marketing Management	19		X	-	-	19
Operations Management and Supervision	1	1. 1. 1. <u>1.</u> 1. 1. 1. 1. 1. 1. 1. 1. 1. 1. 1. 1. 1.	- 10.0	-	-	1
ege of Education	12	70	10	0	0	92
			2	284 -	-	18
urriculum and Instruction		16		Salation -		
arly Childhood Education and Teaching	5	-	1	-	-	6
ducation	6	16	3	ALL ALL	-	25
ducational Leadership and Administration	-	2	-	-	-	2
ducational Psychology		14	4		AND NO BE	18
lementary Education and Teaching	1	-	-	-	-	1
ocial and Philosophical Foundations of Education	Salveons?	6	1			6
pecial Education and Teaching	-	4	-	-	-	4
echnical Teacher Education		12			- 14 C	12
ege of Engineering	1568	1088	1153	1	0	3810
erospace, Aeronautical and Astronautical/Space Engineering	69	40	26	1	-12.5	136
gricultural Engineering	11	20	16	-	-	47
ioengineering and Biomedical Engineering	10	46	16		and the second second	72
ioinformatics	-	-	6	-	-	6
vil Engineering	94	155	228	U-T		477
omputer and Information Sciences	40	-	-		-	40
omputer and minormation sciences	319	-	-			319
omputer Engineering	234	224	211	-	-	669
				-	-	
lectrical and Electronics Engineering	257	196	280			733
ngineering	13	-	21	-	-	34
ngineering Mechanics	40	21	1	-	-	62
ngineering Physics/Applied Physics	56	-	-	-	-	56
nvironmental/Environmental Health Engineering	-	19	34	-	-	53
ndustrial Engineering	77	38	42	-	-	157
laterials Engineering	68	88	25	-	-	181

y y

INTERNATIONAL STUDENT ENROLLMENT BY COLLEGE & DEPARTMENT

llege / Department	Bachelor's	Doctorate	Master's	Non-Degree	Professional	Grand Tota
llege of Engineering	1568	1088	1153	1	0	3810
Mathematics and Computer Science	110	-	-	Sec. Sta-	the state	110
Mechanical Engineering	135	191	105	-	-	431
Nuclear Engineering	10	32	19	(States &	61
Operations Research	-	-	121	-	-	121
Systems Engineering	25	16	2	1000	A State of the second	43
llege of Fine and Applied Arts	204	101	196	0	1	502
Architectural and Building Sciences/Technology	56	9	94	North C. A.	a total	159
Architecture	-	-	2	-	-	2
Art History, Criticism and Conservation	7	3	1. 1. 1. 1.		1999 - 1997 -	10
Art Teacher Education	-	4	2	-	-	6
Crafts/Craft Design, Folk Art and Artisanry	1	1. 1. 1. 1. 1. 1. 1. 1. 1. 1. 1. 1. 1. 1	1	- N	John Contraction	1
Dance	1	-	-	-	-	1
Drama and Dramatics/Theatre Arts	3	in the	4	10 M/2 0 M		7
Fine/Studio Arts	-	-	15	-	-	15
Graphic Design	21		1. State 1.	N. N. 18 20 31	1999 - 1998 -	21
Industrial and Product Design	67	-	-	-	-	67
Intermedia/Multimedia	and 25 1 %.	17 17 18 18 18 18 18 18 18 18 18 18 18 18 18	Sales - Sales	W She - Person		1
Jazz/Jazz Studies	1	-	-	-		1
Landscape Architecture	1	1.15	The -	State State	Sec. and all	2
Music	3	68	15	-	1	87
Music Performance	4					4
Music Teacher Education	1	-	-		- 1.22 1.22 1.22 1.22 1.22	1
Music Theory and Composition	2		198 - ST	5 6 3 5	SE REALES	2
Painting	2	-	-	-	<u>-</u>	2
Photography	5	2-3-34	×	E/8	States	5
Sustainability Studies	28	16	64	-		108
llege of Law		8	51			
	0				42	101
	0			0	42	101 57
Advanced Legal Research/Studies	-	6	51		-	57
Advanced Legal Research/Studies Law		6 2	51	-	- 42	57 44
Advanced Legal Research/Studies Law Ilege of Liberal Arts and Sciences	- 1786	6 2 901	51 - 371	- - 3	- 42 0	57 44 3061
Advanced Legal Research/Studies Law Ilege of Liberal Arts and Sciences Actuarial Science	- - 1786 112	6 2 901 1	51 - 371 29	- - 3 -	- 42 0 -	57 44 3061 142
Advanced Legal Research/Studies Law Ilege of Liberal Arts and Sciences Actuarial Science African-American/Black Studies	- 1786 112 1	6 2 901 1 -	51 - 371 29 -	- - 3 -	- 42 0	57 44 3061 142 1
Advanced Legal Research/Studies Law Ilege of Liberal Arts and Sciences Actuarial Science African-American/Black Studies Anthropology	- 1786 112 1 8	6 2 901 1 - 12	51 - 371 29 - -	- - - - -	- 42 0	57 44 3061 142 1 20
Advanced Legal Research/Studies Law Ilege of Liberal Arts and Sciences Actuarial Science African-American/Black Studies Anthropology Applied Mathematics	- 1786 112 1 8	6 2 901 1 - 12 1	51 - 377 - - - 15	3	- 42 0 -	57 44 3061 142 1 20 16
Advanced Legal Research/Studies Law Ilege of Liberal Arts and Sciences Actuarial Science African-American/Black Studies Anthropology Applied Mathematics Area Studies	- 1786 112 1 8 - 1	6 2 901 1 - 12 1 -	51 - 371 29 - - 15 -	3	- 42 0 	57 44 3061 142 1 20 16 1
Advanced Legal Research/Studies Law Ilege of Liberal Arts and Sciences Actuarial Science African-American/Black Studies Anthropology Applied Mathematics Area Studies Astronomy	- 1786 112 1 8 - 1 1 21	6 2 901 1 - 12 1 - 12 12	51 - 371 29 - - 15 - -	3	- 42 0 	57 44 3061 142 1 20 16 1 33
Advanced Legal Research/Studies Law Ilege of Liberal Arts and Sciences Actuarial Science African-American/Black Studies Anthropology Applied Mathematics Area Studies Astronomy Atmospheric Sciences and Meteorology	- 1786 112 1 8 - 1 21 21 4	6 2 901 1 - 12 1 - 12 12 18	51 - 371 29 - - 15 - - - 1		42 0 - - - -	57 44 3061 142 1 20 16 1 33 23
Advanced Legal Research/Studies Law Ilege of Liberal Arts and Sciences Actuarial Science African-American/Black Studies Anthropology Applied Mathematics Area Studies Astronomy Atmospheric Sciences and Meteorology Biochemistry	- 1786 112 1 8 - 1, 21 4 21	6 2 901 1 - 12 1 - 12 12 18 51	51 - 371 29 - - 15 - - - 1 1		42 0 - - - - - - - - - - -	57 44 3061 142 1 20 16 1 33 23 23 72
Advanced Legal Research/Studies Law Ilege of Liberal Arts and Sciences Actuarial Science African-American/Black Studies Anthropology Applied Mathematics Area Studies Astronomy Atmospheric Sciences and Meteorology Biochemistry Biological and Biomedical Sciences	- 1786 112 1 8 - 1 21 21 4 21 9	6 2 901 1 - 12 1 - 12 18 51 -	51 - 371 29 - - 15 - - 1 1 - 1		- 42 - - - - - - - - - - - - -	57 44 3061 142 1 20 16 1 33 23 23 72 9
Advanced Legal Research/Studies Law Ilege of Liberal Arts and Sciences Actuarial Science African-American/Black Studies Anthropology Applied Mathematics Area Studies Astronomy Atmospheric Sciences and Meteorology Biochemistry Biological and Biomedical Sciences Biology/Biological Sciences	- 1786 112 1 8 - 1 21 4 21 4 21 9 21	6 2 901 1 - 12 1 1 - 12 18 51 - 2	51 - 377 29 - - 15 - - 1 1 - -	3	- 42 - - - - - - - - - - - - -	57 44 3061 142 1 20 16 1 33 23 72 9 9 23
Advanced Legal Research/Studies Law Ilege of Liberal Arts and Sciences Actuarial Science African-American/Black Studies Anthropology Applied Mathematics Area Studies Astronomy Atmospheric Sciences and Meteorology Biochemistry Biological and Biomedical Sciences Biology/Biological Sciences Biology/Biological Sciences	- 1786 112 1 8 - 1 21 21 4 21 9	6 2 901 1 - 12 1 1 - 12 18 51 - 2 35	51 - 371 29 - - 15 - - 1 1 - 1		- 42 - - - - - - - - - - - - -	57 44 3061 142 1 20 16 1 33 23 23 72 9 9 23 35
Advanced Legal Research/Studies Law Ilege of Liberal Arts and Sciences Actuarial Science African-American/Black Studies Anthropology Applied Mathematics Area Studies Astronomy Atmospheric Sciences and Meteorology Biochemistry Biological and Biomedical Sciences Biology/Biological Sciences Biology/Biological Sciences Biophysics Botany/Plant Biology	- 1786 112 1 8 - 1 21 4 21 9 21 - 21 -	6 2 901 1 - 12 1 1 - 12 18 51 - 2	51 - 377 29 - - 15 - - 1 1 - -	3	- 42 - - - - - - - - - - - - -	57 44 3061 142 1 20 16 1 33 23 23 72 9 23 23 5 35 13
Advanced Legal Research/Studies Law Ilege of Liberal Arts and Sciences Actuarial Science African-American/Black Studies Anthropology Applied Mathematics Area Studies Astronomy Atmospheric Sciences and Meteorology Biochemistry Biological and Biomedical Sciences Biology/Biological Sciences Biology/Biological Sciences Biophysics Botany/Plant Biology Cell/Cellular and Molecular Biology	- 1786 112 1 8 - 1 21 4 21 4 21 9 21	6 2 901 1 - 12 1 1 - 12 18 51 - 2 35 13 -	51 - 377 29 - - 15 - - 1 1 - -	3	- 42 - - - - - - - - - - - - -	57 44 3061 142 1 20 16 1 33 23 23 72 9 23 35 35 13 42
Advanced Legal Research/Studies Law Ilege of Liberal Arts and Sciences Actuarial Science African-American/Black Studies Anthropology Applied Mathematics Area Studies Astronomy Atmospheric Sciences and Meteorology Biochemistry Biological and Biomedical Sciences Biology/Biological Sciences Biology/Biological Sciences Biophysics Botany/Plant Biology	- 1786 112 1 8 - 1 21 4 21 9 21 - 21 -	6 2 901 1 - 12 1 1 - 12 18 51 - 2 35 13 - 26	51 - 377 29 - - 15 - - 1 1 - -	3	- 42 - - - - - - - - - - - - -	57 44 3061 142 1 20 16 1 33 23 23 72 9 23 23 5 35 13
Advanced Legal Research/Studies Law Ilege of Liberal Arts and Sciences Actuarial Science African-American/Black Studies Anthropology Applied Mathematics Area Studies Astronomy Atmospheric Sciences and Meteorology Biochemistry Biological and Biomedical Sciences Biology/Biological Sciences Biology/Biological Sciences Biophysics Botany/Plant Biology Cell/Cellular and Molecular Biology	- 1786 112 1 8 - 1 21 4 21 9 21 - 21 - 21 - 21 -	6 2 901 1 - 12 1 1 - 12 18 51 - 2 35 13 -	51 - 377 29 - - 15 - 1 1 - - - - - - - - - - - - -		- 42 0 - - - - - - - - - - - - - - - - - -	57 44 3061 142 1 20 16 1 33 23 23 72 9 23 35 35 13 42
Advanced Legal Research/Studies Law Ilege of Liberal Arts and Sciences Actuarial Science African-American/Black Studies Anthropology Applied Mathematics Area Studies Astronomy Atmospheric Sciences and Meteorology Biochemistry Biological and Biomedical Sciences Biology/Biological Sciences Biology/Biological Sciences Biophysics Botany/Plant Biology Cell/Cellular and Molecular Biology	- 1786 112 1 8 - 1 21 4 21 9 21 - 21 - - 4 2 1 - - 42 -	6 2 901 1 - 12 1 1 - 12 18 51 - 2 35 13 - 26	51 - 377 29 - - 15 - 1 - - - - - - - - - - - - - -		- 42 0 - - - - - - - - - - - - - - - - - -	57 44 3061 142 1 20 16 1 33 23 23 72 9 23 35 35 13 42 26
Advanced Legal Research/Studies Law Ilege of Liberal Arts and Sciences Actuarial Science African-American/Black Studies Anthropology Applied Mathematics Area Studies Astronomy Atmospheric Sciences and Meteorology Biochemistry Biology/Biological Sciences Biology/Biological Sciences Biology/Biological Sciences Biophysics Botany/Plant Biology Cell/Cellular and Molecular Biology Cell/Cellular Biology and Histology Chemical and Biomolecular Engineering	- 1786 112 1 8 - 1 21 4 21 9 21 - - - 42 - 42 -	6 2 901 1 - 12 1 1 - 12 18 51 - 2 35 13 - 2 6 1	51 - 371 29 - - 5 - 15 - - 1 - - - - - - - - - - -		- 42 0 - - - - - - - - - - - - - - - - - -	57 44 3061 142 1 20 16 1 33 23 72 9 9 23 35 35 13 42 26 1
Advanced Legal Research/Studies Law Ilege of Liberal Arts and Sciences Actuarial Science African-American/Black Studies Anthropology Applied Mathematics Area Studies Area Studies Astronomy Atmospheric Sciences and Meteorology Biochemistry Biology/Biological Sciences Biology/Biological Sciences Biology/Biological Sciences Biology/Biological Sciences Biology/Biological Sciences Biology/Dialogical Sciences Biological	- 1786 112 1 8 - 1 21 4 21 9 21 - 21 - 21 - - 42 - - 42 - - 124	6 2 901 1 - 12 1 1 - 12 18 51 - 2 35 13 - 2 35 13 - 26 1 1 46	51 - 371 29 - - 5 - 15 - - - - - - - - - - - - - -		- 42 0 - - - - - - - - - - - - - - - - - -	57 44 3061 142 1 20 16 1 33 23 23 72 9 23 35 13 42 26 1 1 71
Advanced Legal Research/Studies Law Ilege of Liberal Arts and Sciences Actuarial Science African-American/Black Studies Anthropology Applied Mathematics Area Studies Astronomy Atmospheric Sciences and Meteorology Biochemistry Biological and Biomedical Sciences Biology/Biological Sciences Biology/Biological Sciences Biology/Biological Sciences Botany/Plant Biology Cell/Cellular and Molecular Biology Chemical and Biomelecular Engineering Chemical Engineering Chemistry	- 1786 112 1 8 - 1 21 4 21 21 21 - 21 - - - 42 - - 42 - - 124 119	6 2 901 1 - 12 1 2 18 51 - 2 35 13 - 2 35 13 - 26 1 3 - 26 1 46 66	51 - 371 29 - - 15 - - - - - - - - - - - - - - - -	3	42 0 - - - - - - - - - - - - - - - - - -	57 44 3061 142 1 20 16 1 33 23 23 23 35 23 35 13 42 26 1 13 42 26 1 171 186
Advanced Legal Research/Studies Law Ilege of Liberal Arts and Sciences Actuarial Science African-American/Black Studies Anthropology Applied Mathematics Area Studies Area Studies Astronomy Atmospheric Sciences and Meteorology Biochemistry Biological and Biomedical Sciences Biology/Biological Sciences Biology/Cell/Cellular and Molecular Biology Chemical and Biomelecular Engineering Chemical Engineering Chemistry Classics and Classical Languages, Literatures, and Linguistics	- 1786 112 1 8 - 1 21 4 21 9 21 21 9 21 - - - - 42 - - - 42 - - - - - - - - - -	6 2 901 1 - 12 1 1 - 12 18 51 - 2 35 35 35 35 35 35 35 35 13 - 26 1 26 1 46 66 2	51 - 377 29 - - 15 - - - - - - - - - - - - - - - -		- 42 0 - - - - - - - - - - - - - - - - - -	57 44 3061 142 1 20 16 1 33 23 23 23 35 13 42 26 1 13 42 26 1 171 186 2
Advanced Legal Research/Studies Law Ilege of Liberal Arts and Sciences Actuarial Science African-American/Black Studies Anthropology Applied Mathematics Area Studies Area Studies Astronomy Atmospheric Sciences and Meteorology Biochemistry Biological and Biomedical Sciences Biology/Biological Sciences Biology/Biological Sciences Biophysics Destany/Plant Biology Cell/Cellular and Molecular Biology Chemical and Biomelecular Engineering Chemical Engineering Chemistry Classics and Classical Languages, Literatures, and Linguistics Communication	- 1786 112 1 8 - 1 21 4 21 9 21 4 21 9 21 - 21 - 21 - 21 - 21 - 21 - 21 -	6 2 901 1 - 12 1 1 - 12 18 51 - 2 35 13 - 2 6 13 - 26 1 35 13 - 26 1 4 6 6 1 4 6 6 2 35	51 - 377 29 - - 15 - - - - - - - - - - - - - - - -		- 42 0 - - - - - - - - - - - - - - - - - -	57 44 3061 142 1 20 16 1 33 23 23 72 9 23 35 35 35 35 35 13 42 26 1 171 186 177 186 2 2
Advanced Legal Research/Studies Law Ilege of Liberal Arts and Sciences Actuarial Science African-American/Black Studies Anthropology Applied Mathematics Area Studies Atenonmy Atmospheric Sciences and Meteorology Biochemistry Biological and Biomedical Sciences Biology/Biological Sciences Biology/Biological Sciences Biophysics Botany/Plant Biology Cell/Cellular and Molecular Biology Chemical engineering Chemical Engineering Chemistry Classics and Classical Languages, Literatures, and Linguistics Compurative Literature	- 1786 112 1 8 - 1 21 4 21 9 21 - 21 - - 21 - - - 42 - - - 42 - - - 124 119 - - 39 2 2	6 2 901 1 - 12 1 2 18 51 - 2 35 13 - 2 6 1 3 5 13 - 2 6 1 3 5 13 - 2 6 1 1 4 6 6 6 2 3 5 13 4 5 1 2 4	51 - 377 29 - - 15 - - - - - - - - - - - - - - - -		- 42 0 - - - - - - - - - - - - - - - - - -	57 44 3061 142 1 20 16 1 33 23 72 9 23 72 9 23 35 13 42 26 1 13 42 26 1 171 186 2 76 8
Advanced Legal Research/Studies Law Ilege of Liberal Arts and Sciences Actuarial Science Atrican-American/Black Studies Anthropology Applied Mathematics Artea Studies Atronomy Atmospheric Sciences and Meteorology Biochemistry Biological and Biomedical Sciences Biology/Biological Sciences Biology/Biological Sciences Biology/Dialt Biology Cell/Cellular and Molecular Biology Cell/Cellular Biology and Histology Chemical engineering Chemical Engineering Chemistry Classics and Classical Languages, Literatures, and Linguistics Comparative Literature East Asian Languages, Literatures, and Linguistics	- 1786 112 1 8 - 1 21 4 21 9 21 - 21 - 21 - 21 - 21 - 21 - 21 -	6 2 901 1 - 12 1 - 12 18 51 - 2 35 13 - 26 1 3 - 26 1 3 - 26 1 1 46 66 2 35 13 - 26 1 1 46 66 2 35 13 -	51 - 377 29 - 15 - - - - - - - - - - - - - - - - -		- 42 0 - - - - - - - - - - - - - - - - - -	57 44 3061 142 1 20 16 1 33 23 23 72 9 23 72 9 23 35 13 42 23 35 13 42 26 1 171 186 2 76 8 8
Advanced Legal Research/Studies Law Ilege of Liberal Arts and Sciences Actuarial Science Atrican-American/Black Studies Anthropology Applied Mathematics Arten Studies Atronomy Atmospheric Sciences and Meteorology Biochemistry Biological and Biomedical Sciences Biology/Biological Sciences Biology/Biological Sciences Biology/Biological Sciences Biophysics Cell/Cellular and Molecular Biology Cell/Cellular Biology and Histology Chemical and Biomelecular Engineering Chemical Engineering Chemication Comparative Literature East Asian Languages, Literatures, and Linguistics East Asian Studies	- 1786 112 1 8 - 1 21 4 21 9 21 - 21 - 21 - 42 - - 42 - - 124 119 - - 124 119 - - 39 2 2 - - 39 2 2 -	6 2 901 1 - 12 1 - 12 18 5 13 - 2 35 13 - 2 6 1 3 - 2 6 1 1 4 6 6 6 2 2 35 13 - 2 6 1 1 4 6 1 4 4 6 1 2 1 2 1 2 1 2 1 2 1 2 1 2 1 2 1 2 1	51 - 377 29 - - 15 - - - - - - - - - - - - - - - -		- 42 0 - - - - - - - - - - - - - - - - - -	57 44 3061 142 1 20 16 1 33 23 23 72 9 23 35 13 23 23 5 13 42 26 1 177 186 2 1 177 186 2 176 8 1 177
Advanced Legal Research/Studies Law Ilege of Liberal Arts and Sciences Actuarial Science Artican-American/Black Studies Anthropology Applied Mathematics Arten Studies Arten Studies Actonomy Atmospheric Sciences and Meteorology Biochemistry Biological and Biomedical Sciences Biology/Biological Alteratures, and Linguistics Ecology and Evolutionary Biology Econometrics and Quantitative Economics Biology/Biological Sciences Biology/Biological Sciences Biology Alteratures Biology Alteratures Biology Altera	- 1786 112 1 8 - 1 21 4 21 9 21 - 21 - 2 21 - 2 4 2 21 - 39 21 - 124 119 - 39 2 2 - 39 2 2 - 39 2 2 -	6 2 901 1 - 12 1 2 18 5 13 - 2 35 13 - 2 6 1 3 5 13 - 2 6 1 1 4 6 6 6 2 2 35 13 - 2 6 1 1 4 6 1 2 1 2 5 1 3 5 13 - 12 12 12 12 12 12 12 12 12 12 12 12 12	51 - 377 29 - 15 - 1 - - - - - - - - - - - - - - -		42 0 - - - - - - - - - - - - - - - - - -	57 44 3061 142 1 20 16 1 33 23 72 9 23 72 9 23 35 13 42 26 1 171 186 2 1 171 186 2 1 76 8 1 171 34 34
Advanced Legal Research/Studies Law Ilege of Liberal Arts and Sciences Actuarial Science Artican-American/Black Studies Anthropology Applied Mathematics Artea Studies Atronomy Atmospheric Sciences and Meteorology Biochemistry Biological and Biomedical Sciences Biology/Biological Sciences Biology/Biological Sciences Biophysics Botany/Plant Biology Cell/Cellular and Molecular Biology Cell/Cellular Biology and Histology Chemical Engineering Chemistry Classics and Classical Languages, Literatures, and Linguistics Communication Comparative Literature East Asian Languages, Literatures, and Linguistics East Asian Studies Ecology and Evolutionary Biology Econometrics and Quantitative Economics Economics	- 1786 112 1 8 - 1 21 4 21 9 21 - 4 2 2 1 4 2 - 124 119 - 39 2 2 - 124 119 - 39 2 2 - 39 2 2 - 4 4 - 39 2 2 - 39 2 2 - 39 2 2 - 39 2 2 - 39 2 2 - 39 2 2 - 39 2 2 - 39 2 2 - 39 2 2 - 39 2 2 - 39 2 - - - - - - - - - - - - - - - - - -	6 2 901 1 - 12 1 - 12 18 5 1 - 2 35 13 - 2 6 1 - 2 6 1 3 - 2 6 1 1 4 6 6 2 2 35 13 - 2 6 1 1 4 6 6 2 2 35 13 - 2 6 1 1 - 12 - 12 - 12 - 12 - 12 - 12	51 - 377 29 - 15 - 1 - - - - - - - - - - - - - - -		42 0 - - - - - - - - - - - - - - - - - -	57 44 3061 142 1 20 16 1 33 23 72 9 23 23 72 9 23 35 13 42 26 1 171 171 186 2 2 76 8 1 171 171 186 2 1 171 171 186 2 1 171 171 186 2 2 76 8 1 1 34 2 35 172 172 173 173 173 173 173 173 173 173 173 173
Advanced Legal Research/Studies Law Ilege of Liberal Arts and Sciences Actuarial Science Artican-American/Black Studies Anthropology Applied Mathematics Artea Studies Atronomy Atmospheric Sciences and Meteorology Biochemistry Biological and Biomedical Sciences Biology/Biological Sciences Biology/Biological Sciences Biophysics Botany/Plant Biology Cell/Cellular and Molecular Biology Cell/Cellular Biology and Histology Chemical Engineering Chemiatry Classics and Classical Languages, Literatures, and Linguistics Communication Comparative Literature East Asian Languages, Literatures, and Linguistics East Asian Studies Ecology and Evolutionary Biology Econometrics and Quantitative Economics Economics English Language and Literature	- 1786 112 1 8 - 1 21 4 21 4 21 9 21 - 4 2 21 - 12 4 2 - 124 119 - 39 2 - 124 119 - 39 2 - 39 2 2 - 4 4 - 39 2 2 - 4 8 39 2 2 - 39 2 2 - 39 2 2 - 39 2 2 - 39 2 2 - 39 2 2 - 39 2 2 - 39 2 2 - 39 2 2 - 39 2 2 - 39 2 2 - 39 2 2 - 39 2 2 - 39 2 - 39 2 - 39 2 - 39 2 - 39 2 - 39 2 - 39 2 - 39 2 - 39 2 - 39 2 - 39 2 - 39 2 - 39 2 - 39 2 - 39 2 - 39 2 - - - - - - - - - - - - - - - - - -	6 2 901 1 - 12 1 1 - 12 18 51 - 2 35 13 - 2 6 1 3 - 2 6 1 1 4 6 6 2 2 35 13 - 2 6 1 1 4 6 6 2 2 35 13 - 2 6 1 1 - 2 6 1 1 - 2 6 1 1 - 12 - 12	51 - 377 29 - 15 - 1 - - - - - - - - - - - - - - -		42 0 - - - - - - - - - - - - - - - - - -	57 44 3061 142 1 20 16 1 33 23 72 9 23 72 9 23 35 13 42 26 1 13 12 13 42 26 1 13 17 17 11 186 2 76 8 1 1 34 34 34 34 32 37 237 8 35 34 34 34 34 34 34 34 34 34 34 34 34 34
Advanced Legal Research/Studies Law Ilege of Liberal Arts and Sciences Actuarial Science Atrican-American/Black Studies Anthropology Applied Mathematics Arten Studies Attoronmy Atmospheric Sciences and Meteorology Biochemistry Biological and Biomedical Sciences Biology/Biological Sciences Biology/Biological Sciences Biophysics Botany/Plant Biology Cell/Cellular Biology and Histology Chemical and Biomelecular Engineering Chemical Engineering Chemistry Classics and Classical Languages, Literatures, and Linguistics East Asian Languages, Literatures, and Linguistics East Asian Studies Ecology and Evolutionary Biology Econometrics and Quantitative Economics Economics English Language and Literature English Language and Literature/Letters	- 1786 112 1 8 - 1 21 4 21 9 21 - 4 2 2 - - 4 2 2 - - 124 19 - - 39 2 2 - - 39 2 2 - - 4 4 - - 39 2 2 - - 4 - - - - - - - - - - - - - - -	6 2 901 1 - 12 1 2 18 51 - 2 35 13 - 2 6 1 3 - 2 6 1 3 5 13 - 2 6 1 1 4 6 6 2 2 3 5 13 - 2 6 1 1 4 6 1 2 1 2 6 1 1 2 1 2 1 2 1 2 1 2 1 2 1	51 - 377 29 - - - - - - - - - - - - - - - - - -		42 0 - - - - - - - - - - - - - - - - - -	57 44 3061 142 1 20 16 1 33 23 72 9 23 72 9 23 35 13 42 26 1 13 12 13 42 26 1 13 13 42 26 1 13 13 42 26 1 13 14 26 1 13 14 26 1 13 14 26 13 14 26 13 14 26 13 14 26 13 14 26 13 14 26 13 14 26 14 14 26 14 27 27 27 26 14 14 27 27 27 27 27 27 27 27 27 27 27 27 27
Advanced Legal Research/Studies Law Ilege of Liberal Arts and Sciences Actuarial Science Artican-American/Black Studies Anthropology Applied Mathematics Artea Studies Atronomy Atmospheric Sciences and Meteorology Biochemistry Biological and Biomedical Sciences Biology/Biological Sciences Biology/Biological Sciences Biophysics Botany/Plant Biology Cell/Cellular and Molecular Biology Cell/Cellular Biology and Histology Chemical Engineering Chemiatry Classics and Classical Languages, Literatures, and Linguistics Communication Comparative Literature East Asian Languages, Literatures, and Linguistics East Asian Studies Ecology and Evolutionary Biology Econometrics and Quantitative Economics Economics English Language and Literature	- 1786 112 1 8 - 1 21 4 21 9 21 - 4 2 2 - - 4 2 2 - - 124 119 - 39 2 2 - - 39 2 2 - - 39 2 2 - - 4 4 - - 39 2 2 - - - 39 2 2 - - - - - - - - - - - - - - - - -	6 2 901 1 - 12 1 1 - 12 18 51 - 2 35 13 - 2 6 1 3 - 2 6 1 1 4 6 6 2 2 35 13 - 2 6 1 1 4 6 6 2 2 35 13 - 2 6 1 1 - 2 6 1 1 - 2 6 1 1 - 12 - 12	51 - 377 29 - 15 - - - - - - - - - - - - - - - - -		42 0 - - - - - - - - - - - - - - - - - -	57 44 3061 142 1 20 16 1 33 23 72 9 23 72 9 23 35 13 42 26 1 13 12 13 42 26 1 13 17 17 11 186 2 76 8 1 1 34 34 34 34 32 37 237 8 35 34 34 34 34 34 34 34 34 34 34 34 34 34



INTERNATIONAL STUDENT ENROLLMENT BY COLLEGE & DEPARTMENT

college / Department	Bachelor's	Doctorate	Master's	Non-Degree	Professional	Grand Tota
ollege of Liberal Arts and Sciences	1786	901	371	3	0	3061
French Studies	-	1	-	-	-	1
Geographic Information Science and Cartography	-	-	13	-	-	13
Geography	6	21	-	-	-	27
Geology/Earth Science	6	13	-	-	-	19
German Language and Literature	-	2	-	2	-	4
Hispanic and Latin American Languages, Literatures, and Linguistics	-	1	-	-	-	1
History	7	16	-	-	-	23
Industrial and Organizational Psychology	1	-	-	-	-	1
International/Global Studies	8	-	-	-	-	8
Italian Language and Literature	-	2	2	-	-	4
Language Interpretation and Translation	-	-	5	-		5
Linguistics	7	15	8	-	-	30
Mathematics	370	67	11	-	-	448
Mathematics Teacher Education	-	-	1	-	-	1
Microbiology	-	19	-	-	-	19
Molecular Physiology	-	2	-	-	-	2
Neuroscience	-	10	-	-	-	10
Philosophy	11	5	-	-	-	16
Physics	94	123	1	-		218
Physiology	-	10	-	-	-	10
Political Science and Government	19	17	-	-	-	36
Portuguese Language and Literature	-	-	1	-	-	1
Psychology	2			-	-	2
Religion/Religious Studies	-	-	1	-	-	1
Research and Experimental Psychology	152	40	10	-	-	202
Rhetoric and Composition	2	-	-	-	-	2
Slavic Languages, Literatures, and Linguistics	-	4	-	-	-	4
Sociology	19	11	-	-	-	30
Spanish Language and Literature	_	20	3	-	_	23
Statistics	260	38	110	-	-	408
Systems Science and Theory	12	_	_	-	_	12
Teaching English as a Second or Foreign Language/ESL Language Instructor	-	-	11	-	-	11
ollege of Media	75	1	13	0	0	89
Advertising	50	-	11	-	-	61
Communication and Media Studies	-	1	_	-	-	1
Journalism	11	-	2	-	-	13
Mass Communication/Media Studies	14	-	-	-	-	14
llege of Veterinary Medicine	0	17	8	0	4	29
Biomedical Sciences		7				7
Veterinary Medicine	-	-		-	4	4
Veterinary Pathology and Pathobiology		10	1			11
Veterinary Sciences/Veterinary Clinical Sciences		-	7			7
eneral Studies	464	0	0	392	0	856
General Studies	327	-	-	392	-	719
Pre-Engineering	137			-	-	137
chool of Information Sciences	0	43	258	0	0	301
Information Science/Studies		21	249			270
Library and Information Science		21	9	-	-	31
chool of Labor and Employment Relations	0	12	62	0	0	51 74
Labor and Industrial Relations	-	12	62	-	-	74
chool of Social Work	2	10	1	1	0	14
Social Work	2	10	1	1	-	14

INTERNATIONAL STUDENT ENROLLMENT BY COLLEGE & DEGREE

College	Bachelor's	Doctorate	Master's	Non-Degree	Professional	Grand Total
Agricultural Consumer & Environmental Sciences	186	156	72	-	-	414
Applied Health Sciences	35	52	7	-	-	94
Business	452	60	628	-	-	1140
Education	12	70	10	-	-	92
Engineering	1568	1088	1153	1	-	3810
Fine and Applied Arts	204	101	196	-	1	502
Law	-	8	51	-	42	101
Liberal Arts and Sciences	1786	901	371	3	-	3061
Media	75	1	13	-	-	89
Veterinary Medicine	-	17	8	-	4	29
General Studies	464	-	-	392	-	856
Information Sciences	-	43	258	-	-	301
Labor and Employment Relations	-	12	62	-	-	74
Social Work	2	10	1	1	-	14
Grand Total	4784	2519	2830	397	47	10577

Summer Provide the second

ALL IN

MIT MILLION

INTERNATIONAL SCHOLAR HIGHLIGHTS

INTERNATIONAL SCHOLARS HISTORICAL & BY DEPARTMENT

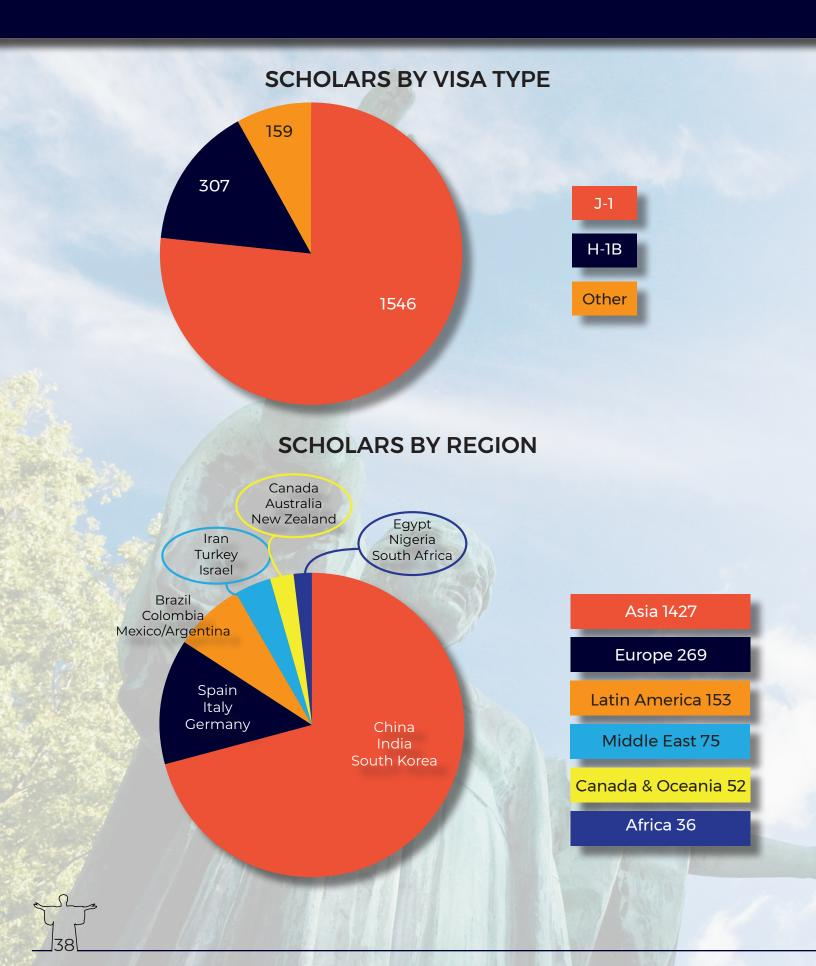
HISTORICAL SCHOLARS



SCHOLARS BY DEPARTMENT

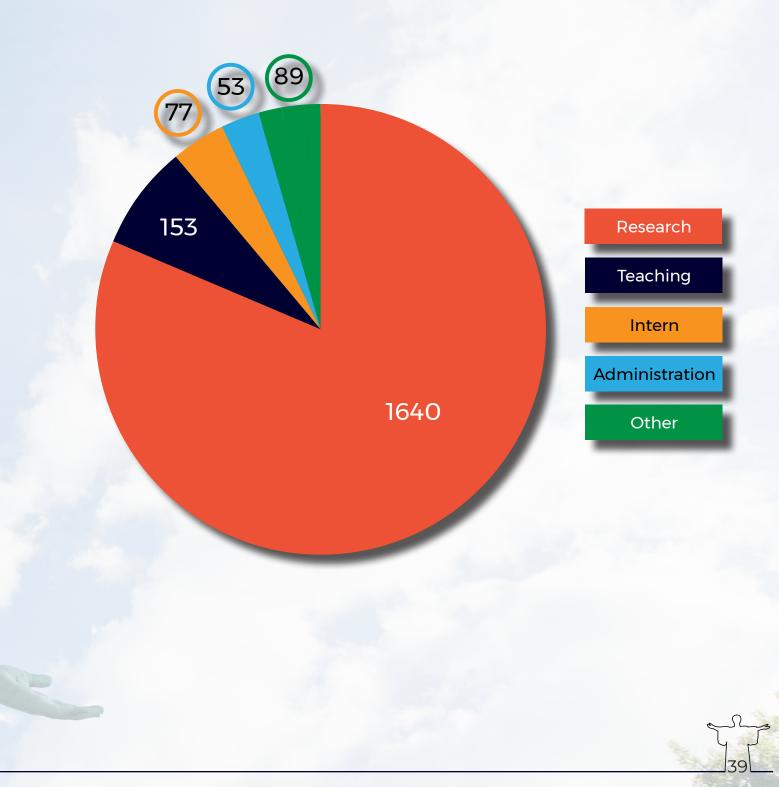
Liberal Arts & Sciences		535	F 205 M 32	9	
Engineering		450	F89 M 361		
Interdisciplinary Institute or Other		<mark>3</mark> 70	F 123 M 245	5	
ACES		162	F 66 M 96		
Business		106	F 47 M 59		
Fire Service Institute		74	F 51 M 23		
Applied Health Sciences		73	F 40 M 33		a ser par
Education		51	F 33 M 18		
Prairie Research Institute		43	F 21 M 22		
Information Sciences		30	F26 M 4	Female	Male
Fine and Applied Arts		28	F 12 M 16		
Veterinary Medicine		25	F 11 M 14	758	1251
Medicine		21	F 8 M 13		
Law		16	F 9 M 7		
Media		16	F 13 M 3		
Labor & Employee Relations	1	6	F1 M 5		
Social Work	A CONTRACTOR OF THE OWNER	6	F 3 M 3		

INTERNATIONAL SCHOLARS BY VISA TYPE & REGION



INTERNATIONAL SCHOLARS BY POSITION

INTERNATIONAL SCHOLARS BY POSITION



INTERNATIONAL SCHOLARS BY REGION - AFRICA

	H-1B	J-1	Other	Total
Africa	7	24	5	36
Female	2	7	2	11
Male	5	17	3	25

Country	H-1B	J-1	Other	Grand Total
Algeria	0	1	0	1
Female	-	-	-	-
Male	-	1	-	1
Cape Verde	0	1	0	1
Female	-	-	-	-
Male	-	1	-	1
Egypt	2	14	0	16
Female	-	4	-	4
Male	2	10	-	12
Ghana	0	1	1	2
Female	-	-	-	-
Male	-	1	1	2
Kenya	1	0	0	1
Female	1	-	-	1
Male	-	-	-	-
Mali	0	1	0	1
Female	-	-	- #	
Male	-	1	-	1
Morocco	0	0	1	1
Female		-	1	1
Male	-	-	-	-
Nigeria	2	1	2	5
Female	T		a ta	TRACE PARTY
Male	2	1	2	5
Sierra Leone	0	1	0	1
Female	Ē.		出现 心	
Male	-	1	-	1
\cap	14-50 N	- A	山之	

Ω

40

Country	H-1B	J-1	Other	Grand Total
South Africa	1	3	0	4
Female	-	2	-	2
Male	1	1	-	2
Tanzania	1	1	0	2
Female	1	1	-	2
Male	-	-	-	-
Uganda	0	0	1	1
Female	-	-	1	1
Male	-	-	-	-
Grand Total	7	24	5	36

INTERNATIONAL SCHOLARS BY REGION - ASIA

	H-1B	J-1	Other	Total
Asia	194	1151	82	1427
Female	69	444	32	545
Male	124	707	48	879
Unknown	1	0	2	3

Country	H-1B	J-1	Other	Grand Total
Bangladesh	3	3	1	7
Female	1	-	-	1
Male	2	3	1	6
China	75	852	34	961
Female	27	377	11	415
Male	48	475	21	544
Unknown	-	-	2	2
Hong Kong	2	5	0	7
Female	1	2	-	3
Male	1	3	-	4
India	73	74	30	177
Female	23	18	13	54
Male	49	56	17	122
Unknown	1	-	-	1
Indonesia	0	1	1	2
Female	-	-	1	1
Male	-	1	-	1
Japan	2	32	0	34
Female	1	5	-	6
Male	1	27	-	28
Kazakhstan	0	3	0	3
Female	-	1	-	1
Male	-	2	-	2
Malaysia	4	2	0	6
Female	1	1	-	2
Male	3	1	-	4

Country	H-1B	J-1	Other	Grand Total
Nepal	2	2	0	4
Female	-	-	-	0
Male	2	2	-	4
Pakistan	0	10	7	17
Female	-	2	2	4
Male	-	8	5	13
Philippines	3	2	1	6
Female	1	1	-	2
Male	2	1	1	4
Singapore	1	0	0	1
Female	1	-	-	1
Male	-	-	-	0
South Korea	22	120	5	147
Female	10	24	3	37
Male	12	96	2	110
Sri Lanka	0	1	0	1
Female	-	-	-	0
Male	-	1	-	1
Taiwan	5	33	1	39
Female	3	8	-	11
Male	2	25	1	28
Thailand	1	5	1	7
Female	-	5	1	6
Male	1	-	-	1
Vietnam	1	6	1	8
Female	-	-	1	1
Male	1	6	-	7
Grand Total	194	1151	82	1427

3

INTERNATIONAL SCHOLARS BY REGION - EUROPE

	H-1B	J-1	Other	Total
Europe	60	182	27	269
Female	13	65	20	98
Male	47	117	7	171

Country	H-1B	J-1	Other	Grand Total
Albania	0	1	0	1
Female	a -	1	-	1
Male	-	-	-	0
Austria	1	3	0	4
Female	11-2	1		
Male	1	2	-	3
Azerbaijan	-	1	0	1
Female	12	-	- 7	0
Male	-	1	-	1
Belgium	3	2	0	5
Female	1	1	-	2
Male	2	1	-	3
Bulgaria	1	0	0	1
Female		-	-	0
Male	1	-	-	1
Croatia	1	1	0	2
Female			-	0
Male	1	1	-	2
Zech Republic	-	1	1	2
Female	-	-	1.1	0
Male	-	1	1	2
Denmark		2	0	2
Female	- \	1	-	1
Male	-	1	-	1
stonia	-	1	0	1
Female	-	1	- 4	1
male	-	-	-	0
inland	1	4	0	5
Female	1	1		2
Male	-	3	-	3

Country	H-1B	J-1	Other	Grand Total
France	6	23	1	30
Female	2	7	1	10
Male	4	16	-	20
Germany	7	22	1	30
Female	3	5	1	9
Male	4	17	-	21
Greece	2	6	0	8
Female	-	-	1	0
Male	2	6	-	8
Italy	6	27	1	34
Female		12	1	13
Male	6	15	-	21
Latvia	-	2	1	3
Female	-	2	2.5	2
Male	-	-	1	1
Lithuania	-	1	0	1
Female	-	-	-	0
Male	-	1	-	1
Malta	-	1	0	1
Female	and the second	7-/	/-10-	0
Male	-	1	-	1
Moldova	1	0	11	12
Female	-	1-7	11	11
Male	1	-	-	1
Netherlands	2	5	1	8
Female		2	1 Day	3
Male	2	3	-	5
Norway	-	2	0	2
Female	1-1	2	- 1	2
Male	-	-	-	0
In the second	100 C 100		15443	A AND A REAL PROPERTY OF

INTERNATIONAL SCHOLARS BY REGION - EUROPE

			115	1 C 14
Country	H-1B	J-1	Other	Grand Total
Poland	2	9	0	11
Female	1	4		4
Male	2	5	-	7
Portugal	2	5	0	7
Female	1	2	S M	3
Male	1	3	-	4
Romania	1	0	1	2
Female	1	-	1	2 🚜
Male	-	-	-	0
Russia	7	6	5	18
Female	-	2	2	4
Male	7	4	3	14
Serbia	1	1	0	2
Female	-	-1	1	0.901
Male	1	-	-	1
Slovakia	-	1	0	1
Female	-	1	-	1
Male	-	-	-	0
Slovenia	1	2	0	3
Female	him-	2		2
Male	1	-	-	1
Spain	8	32	1	41
Female	3	10	1	14
Male	5	22	-	27
Sweden	-	5	0	5
Female	-	1	-	1
Male	-	4	-	4
Switzerland	1	2	0	3
Female	s. 20		led-	0
Male	1	2		3

Country	H-1B	J-1	Other	Grand Total
Ukraine	-	0	1	1
Female	-	-	-	0
Male	-	-	1	1
United Kingdom	6	14	2	22
Female	1	6	1	8
Male	5	8	1	14
Grand Total	60	182	27	269



INTERNATIONAL SCHOLARS BY REGION - LATIN AMERICA

	H-1B	J-1	Other	Total
Latin America	17	118	18	153
Female	5	55	6	66
Male	12	63	12	87

		1 1		
Country	H-1B	J-1	Other	Grand Total
Argentina	1	6	5	12
Female	1	5	3	9
Male	-	1	2	3
Brazil	8	73	5	86
Female	2	35	2	39
Male	6	38	3	47
Chile	2	5	2	9
Female	8-84	1	1	2
Male	2	4	1	7
Colombia	4	13	2	19
Female	1	5		6
Male	3	8	2	13
Ecuador	0	3	1	4
Female		2		2
Male	-	1	1	2
El Salvador	0	1	0	1
Female	-	-		0
Male	-	1	-	1
Honduras	0	3	0	3
Female	3		- 5]
Male	-	2	-	2
Mexico	1	8	3	12
Female		3	-	3
Male	1	5	3	9
Peru	1	3	0	4
Female	D	1/	187-	2
Male	-	2	-	2
Venezuela	0	3	0	3
Female	•	2	-	2
Male	-	1	-	1
Grand Total	17	118	18	153

INTERNATIONAL SCHOLARS BY REGION - MIDDLE EAST

	H-1B	J-1	Other	Total
Middle East	11	52	12	75
Female	2	13	6	21
Male	9	39	6	54

Country	H-1B	J-1	Other	
ran	5	17	8	30
Female	1	4	4	9
Male	4	13	4	21
raq	0	0	1	1
Female	111-	and the	1	1
Male	-	-	-	0
srael	0	11	0	11
Female	-	2	-	2
Male	-	9	-	9
Jordan	1	2	0	3
Female	-	1	-	1
Male	1	1	-	2
ebanon	2	2	1	5
Female	-	-		0
Male	2	2	1	5
Saudi Arabia	0	1	0	1
Female		-	-	0
Male	-	1	-	1
Syria	0	1	0	1
Female	- /	-	-	0
Male	-	1	-	1
Furkey	3	18	2	23
Female	1	6	1	8
Male	2	12	1	15
Grand Total	11	52	12	75

INTERNATIONAL SCHOLARS BY REGION - CANADA & OCEANIA

	H-1B	J-1	Other	Total
Canada				
and Oceania	18	19	15	52
Female	8	5	4	17
Male	10	14	11	35

Country	H-1B	J-1	Other	Grand Total
Australia	1	7	0	8
Female	-	2	-	2
Male	1	5	-	6
Canada	15	11	15	41
Female	8	2	4	14
Male	7	9	11	27
New Zealand	2	1	0	3
Female	Lat M	1-	848. [–] vil	
Male	2	_	-	2
Grand Total	18	19	15	52

INTERNATIONAL SCHOLARS BY COLLEGE & REGION

College/Office	Africa	Asia	Canada and	Europe	Latin America	Middle East	Total
			Oceania				
Administration	3	25	5	2	1	4	40
Applied Research Institute	-	36	2	-	2	1	41
Beckman Institute	1	51	2	18	5	4	81
Biotechnology Center	-	1	-	-	-	-	1
Center for Innovation in Teaching and Learning	-	1	-	-	-	-	1
College of Agricultural Consumer & Environmental Scie	4	88	-	16	49	5	162
College of Applied Health Sciences	1	50	4	6	11	1	73
College of Business	2	88	5	3	5	3	106
College of Education	1	37	2	5	4	2	51
College of Engineering	7	337	5	58	19	24	450
College of Fine and Applied Arts	1	18	-	5	2	2	28
College of Liberal Arts and Sciences	8	366	14	99	28	15	530
College of Media	1	12	1	-	2		16
College of Medicine	-	18	3	-	-	-	21
College of Veterinary Medicine	3	11	1	5	5	-	25
Coordinated Science Lab	1	54	-	9	2	9	75
Facilities & Services	-	3	-	-	-	-	3
Fire Service Institute	-	73	-	-	1	-	74
Illinois International Programs	-	27	-	-	-	-	27
Illinois Sustainable Technology Center	-	1	-	-	-	-	1
Information Trust Institute	-	1	-	-	-	-	1
Institute for Genomic Biology	1	23	2	12	3	3	44
Institute for Sustainability, Energy & Environment	-	5	-	1	-	-	6
Institute of Government & Public Affairs	-	3	-	3	5	1	12
Law	-	15	h -	Sea	1	-	16
Liberal Arts and Sciences	1	4	-	-	-	-	5
National Center for Supercomputing Applications	Sec.	23		8	6	1	38
Prairie Research Institute	1	31	5	4	1	-	42
School of Information Sciences	-	- 15	1.4	14	1 · · · · · · · · · · · · · · · · · · ·		30
School of Labor & Employee Relations	-	6	-	-	-	-	6
School of Social Work		4		1	1	an and	6
Grand Total	36	1427	52	269	153	75	2012

INTERNATIONAL SCHOLARS BY REGION





2,012 SCHOLARS FROM 82 COUNTRIES

INTERNATIONAL STUDENT AND SCHOLAR SERVICES IS COMMITTED TO PROVIDING CULTURALLY SENSITIVE SERVICES OF THE HIGHEST QUALITY.

We strive to create an environment that is conducive to a successful educational, personal, and professional experience. We serve our international population and campus units through advising, immigration services, programming, advocacy, and outreach.

TILLINOIS International Student & Scholar Services

STUDENT OFFICE

432 Turner Student Services Building 610 E. John St. Champaign, IL 61820

SCHOLAR/TOPs OFFICE

327 International Studies Building 910 S. Fifth St. Champaign, IL 61820

WEBSITE

isss.illinois.edu

PHONE

(217) 333-1303

SOCIAL MEDIA

f IllinoisISSS



ට ISSSIllinois

TILLINOIS International Student & Scholar Services